

2021

WB2452 Nature View Playhouse Cube With Floor Mat Set -page 6



	ERS®
- COLLECTIONS -	
NATURE VIEW	1
WHITNEY WHITE WALL	(12
WHITNEY PLUS	14
— MAIN CATALOG —	
CRIBS & CHANGERS	20
MIRRORS	23
PLAY	26
ART	48
STEM & SENSORY	50
READING	56
CHAIRS & SEATING	63
TABLES & DESKS	66
CUBBIES & LOCKERS	71
STORAGE CABINETS	77
STORAGE CABINETS TEACHER FURNITURE	
	77
TEACHER FURNITURE	77 87

MONTON

(1) Die

Welcome

to our 2021 catalog of award-winning furniture for Early Learners between the ages of six months and six years.



3



QUIDOR | COLLUI

(B)

(A)

(C)

0

Winner of the 2020 Spaces4Learning New Product Award!

Bring nature indoors and create an inviting biophilia-inspired Early Learning landscape! Our exclusive Nature View Collection can foster a child's deep connection to their learning environment and set the trajectory of future learning outcomes. All pieces are sold separately and interconnect without the use of unsightly plastic connectors for a clean, crisp look and unlimited room design flexibility.

COLLECTION

E

G

F

(D)



J

 A WB0438 Nature View Curve Jout Cabinet 24"H
 B WB0248 Nature View Acrylic Back Cabinet 24"H
 C WB0247 Nature View Acrylic Back Cabinet 30"H
 D WB0738 Nature View Radiant LED Light Table
 E WB0442 Nature View Play House Cube
 F WB0437 Nature View Curve In Cabinet 24"H

H

G WB0260 Nature View Room Divider Panel 36"W

H WB0517 Nature View Curved Divider
UWB0249 Nature View Acrylic Back Cabinet 36"H
J WB2125 Nature View Toddler Reading Retreat Set
K WB0506 Nature View Curve Out Sofa
UWB0507 Nature View Straight Sofa
WB0508 Nature View Curve In Sofa
N WB0511 Nature View Greenhouse

(к)

K

nd-1

See pages 2-11 for complete product descriptions.

71113

.......

 $(\mathbf{1})$

annanne.

WB0113 Dress Up Tree – page 30

Whitney Plus Chair- page 19

M

"The small child is urged by nature."

-Maria Montessori, founder of Montessori Method

NEW





Create a beautiful learning landscape that children will love!

These gracefully curved cabinets enable your room layout to navigate corners, columns or other obstacles, or simply to add a design variation that adds visual interest. Each cabinet features an inviting wildflower scene printed on a clear acrylic back panel that brightens any room environment and coordinates with all other pieces in our award-winning Nature View Collection.

WB0438 Nature View Curve Out Cabinet 24H 41"W x 11.75"D x 24.25"H. Weighs 40 lbs.

B WB0437 Nature View Curve In Cabinet 24H

41"W x 11.75"D x 24.25"H. Weighs 39 lbs.





Create an inviting nature-inspired reading area!

Each sofa features an open storage compartment beneath the seat and a curved or straight clear acrylic back panel printed with a wildflower scene that coordinates with all other pieces in our acclaimed Nature View Collection. Design a horseshoe, semi-circle, S-shape or other arrangement, then change it for a different activity! Fitted green seat cushion and floor glides included.







(A) WB0506 Nature View Curve Out Sofa 56.75"W x 17"D x 24.25"H. Weighs 56 lbs. (B) **WB0507** Nature View Straight Sofa

36"W x 17"D x 24.25"H. Weighs 40 lbs.

(c) WB0508 Nature View Curve In Sofa 54"W x 17"D x 24.25"H. Weighs 51 lbs.

WB0511 Nature View Play Greenhouse

Just-my-size indoor greenhouse! Perfect as a space for STEM, dramatic play, small group reading or other defined activities. The design features wide door openings, an open pergola style roof and realistic wildflower fields and plants printed on clear acrylic panels that dampen noise, accommodate social distancing and provide maximum visibility for adult supervision. Satisfies every state requirement for a designated quiet space in Early Learning environments and coordinates with all other items in our exclusive Nature View Collection.

60"W x 60"D x 60"H. Weighs 136 lbs. READY TO ASSEMBLE



NATURE VIEW COLLECTION

NEW Dividers with design!

[each sold separately].







WB0537 Nature View Floor Standing Partition 25W 25"W x 10"D x 49.5"H. Weighs 22 lbs.

WB0538 Nature View Floor Standing Partition 48W

A wider partition with a beautiful full tree image.

WB0738 Nature View Radiant LED Light Table

The light table re-imagined!

Innovative cylinder design eliminates corners for safety and enables more accessibility to the table surface. Unique illuminated side panels provide children a new way to explore the intrinsic attributes of objects and feature a pleasant wildflower scene that coordinates seamlessly with all other pieces in our Nature View collection.

29.5"W x 29.5"D x 24.25"H. Weighs 42 lbs. READY TO ASSEMBLE

NATURE VIEW COLLECTION

WB2452

Mat Set

Nature View Play

House Cube And

From the cover



An inviting retreat for children!

Two clear acrylic side panels feature a printed image of wildflowers that beckon children inside for a peaceful break and provide visibility for adult supervision. Large tunnel openings on each end provide easy access. Coordinates with all other pieces in our acclaimed Nature View Collection [each sold separately] and satisfies every state requirement for quiet space in Early Learning classrooms.

30.25"W x 29.5"D x 29.5"H.
 Weighs 43 lbs.
 READY TO ASSEMBLE

also sold separately

WB0442 Nature View Play House Cube

Fitted green floor mat not included. 5. Solution of the state of the

WB0221

Green Floor Mat, page 9

Fitted green floor mat for: WB0442 Nature View Play House Cube and WB0452 Nature Reading Retreat, page 9







Nature View Divider Gate

Stable, secure and ADA-compliant.

60"W x 14.5"D x 27"H. Weighs 40 lbs. READY TO ASSEMBLE

WB0258 Nature View Divider Panel Adjustable Extension

Extends the Nature View Divider Panels to fit your space needs.

(ms) 13.5"W x 3"D x 25"H. Weighs 13 lbs.



Reading Retreats

Winner of the 2020 Teachers' Choice™ Award for Preschool!

A WB2190 Nature Reading Haven and Floor Mat Set

The clear acrylic curved roof with realistic image of a spreading tree canopy invites children inside for a peaceful break. Cozy interior includes a fitted green floor pad, two built-in book shelves, two portal windows and tunnel openings on each end that provide visibility of children inside. Satisfies every state requirement for quiet space in Early Learning classrooms and coordinates with our acclaimed Nature View Collection [each piece sold separately].

39.5"W x 39"D x 38"H . Weighs 97 lbs. READY TO ASSEMBLE





also sold separately

WB0109 Nature Reading Haven

Fitted floor pad not included. 39.5"W x 39"D x 38"H. Weighs 85 lbs. ASSEMBLE

READY TO

140-340 Green Floor Mat

Fitted green floor pad for WB0109 Nature Reading Haven.

(ins) 37.75″W x 37.75″D x 1.5″H. Weighs 12 lbs.

^(B) WB2432 Nature View Reading Retreat Set

Preschooler-size reading retreat! Includes fitted green floor pad and three larger tunnel openings.

(10) 28.75"W x 29.75"D x 28.75"H. Weighs 43 lbs. READY TO ASSEMBLE

also sold separately

A`

(B)

WB0452 Nature View Reading Retreat

Floor pad not included.

28.75"W x 29.75"D x 28.75"H. Weighs 38 lbs. READY TO ASSEMBLE

WB0221 Green Floor Mat

28.75"W x 27.50"D x 1"H. Weighs 5 lbs.

© WB2125 Nature View Toddler Reading Retreat Set

Toddler-size nature retreat! Includes fitted green

floor pad and three large tunnel openings.

Image: 24"W x 23"D x 23.5"H. Weighs 31 lbs.READY TO ASSEMBLE

 \mathbf{c}

also sold separately

WB0504 Nature View Toddler Reading Retreat Floor pad not included.

24"W x 23"D x 23.5"H. Weighs 27 lbs. READY TO ASSEMBLE

WB0222 Green Floor Mat

21.25"W x 22.75"D x 1"H. Weighs 4 lbs.

WB0517 Nature View Curved Divider Panel

This gently curved panel softens corners and features an inviting wildflowers scene printed of clear acrylic that brightens and defines a room environment. Use the connector panel accessory [included] to connect the panel to other pieces in our award-winning Nature View Collection [each sold separately] to create a flexible divided area layout in the warmth of wood and without the use of unsightly plastic connectors.

41"W x 10.5"D x 24.25"H. Weighs 22 lbs.



(B)

(A) WB0259 Nature View Divider Panel 24W

24"W x 1.5"D x 24.25"H. Weighs 12 lbs.

(B) WB0260 Nature View Divider Panel 36W

36"W x 1.5"D x 24.25"H. Weighs 15 lbs.

(C) WB0274

Nature View Component Connector

Connects all pieces in the Nature View Room Divider collection.

4.5"W x 0.75"D x 22"H. Weighs 8 lbs.

D WB0248

Nature View Acrylic Back Cabinet 30H

Not your ordinary classroom shelf cabinet! Floor glides included.

48"W x 11.75"D x 30"H. Weighs 55 lbs.

(E) WB0249 Nature View Acrylic Back

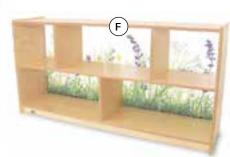
Cabinet 36H 48"W x 11.75"D x 36"H. Weighs 68 lbs.

F WB0247 Nature View Acrylic Back Cabinet 24H

48"W x 11.75"D x 24.25"H. Weighs 51 lbs



(c)



D`

WB0249

WB0248

WB0263 Nature View Room Divider Archway

(W) 36"W x 2.75"D x 66.5"H. Weighs 20 lbs. **READY TO ASSEMBLE**

"There are three teachers of children: adults, other children, and their physical environment."

- Loris Malaguzzi, founder of Reggio Emilia Approach WB0209 Two Sided Reading Pod see page 33

WB0209

WB024

WB0247 Nature View Acrylic Back Cabinet 24H see (F) page 10

WB0248 Nature View Acrylic Back Cabinet 30H see (D) page 10

WB0249 Nature View Acrylic Back Cabinet 36H see (E) page 10

WHITNEY WHITE WALL

WB0662 Whitney White Workstation Cabinet

Clever teacher workspace and storage!

The top section is a large open storage compartment behind lockable doors mounted on soft-close hinges. When needed, the bottom section opens horizontally



90-degrees to create a work surface that supports up to 100 lbs. Attaches securely atop all other pieces in the Whitney White Wall collection except WB0665, each sold separately.

50"W x 15.75"D x 38.5"H. Weighs 147 lbs.



WB0664 Whitney White Cubby Organizer Cabinet

Make classroom organization a snap! The top row includes 16 slotted vertical compartments divided by 12 removable white plastic dividers. Below are 16 cubby compartments with clear storage trays included.

50"W x 15"D x 38.5"H. Weighs 193 lbs.





WB0670 Whitney White Wall Storage System Buy the set and save!

This special 5-piece set of modular purpose-built furniture is constructed in ¾-inch white melamine and will make a striking contemporary design statement in your Early Learning environment.

System includes 5 pieces shown above.

Sleek. Dramatic. Seamless.

WHITNEY WHITE WALL



each also sold separately



WB0658 Lockable Wall Cabinet

50"W x 15"D x 38.5"H. Weighs 148 lbs.



WB0659 Five Section Coat Locker

➡ 50"W x 15"D x 38.5"H. Weighs 130 lbs.



WB0660 Cubby and Shelf Cabinet

50"W x 15"D x 38.5"H. Weighs 116 lbs.



WB0661 12 Cubby Backpack Storage Cabinet

50"W x 15"D x 38.5"H. Weighs 130 lbs.



Tall and Wide Wall Cabinet

50"W x 15"D x 77.25"H. Weighs 274 lbs.



WB0676 Whitney White Kickboard Base

50"W x 14.5"D x 3.5"H. Weighs 12 lbs. READY TO ASSEMBLE

WHITNEY + INGENUITY = AWARD-WINNING DESIGN

Whitney Plus is our award-winning premium brand of children's furniture that features custom designer styling with exceptional strength and durability using superior components, industry leading specifications and rigorous attention to detail. The collection embodies flowing designs and a custom palette of contemporary colors that together form a striking visual harmony.

Make a design statement with Whitney Plus!

(A)

- (A) CH1324N Whitney Plus Locking Storage Cabinet, pg. 18
- (B) CH1330G Whitney Plus Cabinet, pg. 18
- C WB0737 Whitney Plus Radiant LED Light Table, pg. 17
- D CH0281 Whitney Plus Porthole Play House Cube, pg. 17
- (E) CH0200 Porthole Desk, pg. 17
- (F) CH0284 Whitney Plus Green Tray Storage Cabinet, pg. 16
- (G) CH0287 Whitney Plus Coat Locker, pg. 16

See pages 16-18 for complete product descriptions.

"Early childhood education is the key to the betterment of society."

B

(c)

- Maria Montessori





See Also page 17





CH0284 (Storage Cabinet

Attractive three column mobile cabinet features thicker construction, generous proportions and versatile tray storage options. The left and right columns each include three Gratnell medium green trays mounted on drawer glides and the center column includes six Gratnell clear shallow trays on drawer glides. Mounted on heavy duty locking casters.

41"W x 18"D x 30"H. Weighs 95 lbs.



101-291 Gratnell Plastic Tray Lime Green

Replacement green Gratnell medium tray for CH0284 Whitney Plus Green Tray Storage Cabinet [sold separately].

12.25"W x 17"D x 6"H. Weighs 2 lbs.



101-286 Gratnell Plastic Tray Lime Green

Replacement green Gratnell shallow tray as shown for CH0287 Whitney Plus Coat Locker [sold separately].

us 12.25"W x 17"D x 3"H. Weighs 2 lbs.



CH0287 Whitney Plus Coat Locker

The compact footprint and generous depth accommodates eight students in eight separate storage sections without any compromise in features. Each compartment includes two double prong hooks to hang items and an interior and exterior back panel stained in vibrant green to coordinate with all other Whitney Plus furniture items. Beneath each section is a separate compartment and shallow Gratnell tray [included] in matching green color. Wall brackets for safety and floor glides included.

54"W x 18"D x 48"H. Weighs 161 lbs.

WB0737 Whitney Plus Radiant LED Light Table

Not all light tables are created equal! The unique side light panel and sleek curved design integrates seamlessly with all other pieces in our Whitney Plus collection. Safe, curved corners and the elongated shape provide more access to the table surface. Sturdy construction features 1-inch birch plywood with legs fastened lengthwise for greater stability and easier access to the table surface.

47"W x 23.5"D x 24"H. Weighs 69 lbs.



CH0281 Whitney Plus Porthole Play House Cube

A play space with personality! The colorful acrylic portals suggest a playful whimsy and the spacious interior is ideal for quiet reading, resting or writing on the dry erase marker board and tray mounted on the interior back wall. Plenty of visibility for adult supervision. Satisfies every state requirement for a quiet space in Early Learning environments.

A0"W x 40"D x 38.75"H. Weighs 125 lbs.

140-340 Fitted Floor Mat

for CH0281 Whitney Plus Porthole Play House Cube

with a state of the state of th



CH0200 Whitney Plus Porthole Desk

Our uniquely styled desk has a 20"H high-pressure laminate [HPL] writing surface and plenty of storage for papers, books and materials. Colorful acrylic porthole inserts add an interesting design element and enable front to back supervision of children.

42.5"W x 26"D x 40"H. Weighs 87 lbs.



Whitney Plus Cabinet

These beautiful cabinets are crafted in ¾-inch birch plywood and ¼-inch plywood back panels stained the same color on both sides to colorcoordinate with tables and chairs and make a striking design statement.

48"W x 14"D x 30"H. Weighs 68 lbs.



CH1330N Natural CH1330G Electric Lime CH1330O Hot Pumpkin CH1330S Whitney Blue



CH0500 Whitney Plus Art Paper Center

Attractive supply cabinet features nine open shelves for paper storage and two fixed shelves for larger item or supplies storage behind the two piano-hinged doors that won't pinch little fingers. Constructed in 3/4-inch birch plywood with no visible screws or joinery for a fine finished furniture look.

48"W x 15"D x 30"H. Weighs 103 lbs.

CH1324N Whitney Plus Locking Storage Cabinet

Extra sturdy, stylish and secure storage! Features 3/4-inch plywood construction with two adjustable shelves and one fixed shelf for configurable storage space that adapts to your changing needs. Two exterior mounted locking doors include satin chrome handles and strong European soft-close hinges that won't slam or pinch little fingers.

36"W x 15"D x 30"H. Weighs 75 lbs.

CH4049 Whitney Plus Two Tub Sand and Water Table



Double the playtime fun! Holds two 12-gallon tubs molded from industrial grade polymers that meet all FDA

standards. Removable tops can be stored underneath and the tubs are elevated for easy contents removal. Constructed in 1-inch birch plywood and mounted on heavy duty locking casters.

43.5"W x 30"D x 24.5"H. Weighs 106 lbs.





WHITNEY PLUS



Chairs				
	Whitney Blue	Hot Pumpkin	Electric Lime	Natural
Whitney Plus 10H Chair Image: 13.75"W x 16.25"D x 21.5"H. Weighs 12 lbs	CR2510S	CR2510O	CR2510G	CR2510N
Whitney Plus 12H Chair 13.75"W x 17"D x 23.5"H. Weighs 13 lbs.	CR2512S	CR2512O	CR2512G	CR2512N
Whitney Plus 14H Chair 13.75"W x 17"D x 25.5"H. Weighs 14 lbs.	CR2514S	CR2514O	CR2514G	CR2514N

Tables



Whitney Plus 18H Table ups

Whitney Plus 20H Table ups

Whitney Plus 22H Table ups

ALL TABLES ARE READY TO ASSEMBLE



WX3518M

35"W x 35"D x 18"H. Weighs 45 lbs.

WX3520M

35"W x 35"D x 20"H. Weighs 47 lbs.

WX3522M

35"W x 35"D x 22"H. Weighs 48 lbs.



Square Table WS3518M


35"W x 35"D x 18"H. Weighs 51 lbs.

WS3520M

35"W x 35"D x 20"H. Weighs 53 lbs.

WS3522M

35"W x 35"D x 22"H. Weighs 54 lbs.



Rectangle Table WR304718M

47"W x 30"D x 18"H. Weighs 53 lbs.

WR304720M

47"W x 30"D x 20"H. Weighs 53 lbs.

WR304722M

47"W x 30"D x 22"H. Weighs 54 lbs.

WB9504 I See Me Adjustable Bottom Crib 6

American-made solid maple!

Fully CPSIA compliant with adjustable bottom, acrylic mirror headboard and clear acrylic footboard. Includes 3-inch vinyl covered foam mattress and four locking casters.

40"W x 27"D x 37"H. Weighs 49 lbs. READY TO ASSEMBLE

WB9580 Full Evacuation Brace 6 for WB9504

Welded steel frame with 4-inch locking casters attaches directly to the entire crib frame underside for superior strength, support and safety.

98"W x 22.75"D x 12"H. Weighs 22 lbs.





WB9503 Clear View Adjustable Bottom Crib 6

Babies can be seen from any angle through two distortion-free clear acrylic panels in each end of the crib. Constructed in solid maple and includes 3-inch thick vinyl covered mattress and four locking casters. CPSIA compliant.

40"W x 27"D x 37"H. Weighs 48 lbs. READY TO ASSEMBLE

ACCESSORIES

112-770 Crib Sheet

Fitted corners. 65% polyester / 35% cotton. Fits WB9503, WB9503 cribs. Available in white only.

38.25"W x 24.25"D x 3"H. Weighs 1 lbs.

112-766 Crib Mattress

Quilted vinyl-covered foam mattress, fully CPSIA compliant. Fits WB9503, WB9504 cribs.

38.25"W x 24.25"D x 3"H. Weighs 3 lbs.



Cribs & Changers

WB0688 EZ Clean Birch Changing Cabinet With Trays

The polyethylene top cleans up and sanitizes easily after use and there's plenty of storage behind the sliding doors, including six trays. Includes washable pad, safety strap and one paper roll.

46"W x 21.5"D x 38"H. Weighs 120 lbs. **READY TO ASSEMBLE**

ACCESSORIES

112-880 Replacement Changing Pad (ups) 35"W x 16"D x 1" Thick. Weighs 2 lbs.

110-455 Replacement Paper Case of 12 rolls. Each roll is 14"W x 225' long. Weighs 19 lbs.

WB1341 Replacement Premolded Top 46"W x 21"D x 8.5"H. Weighs 18 lbs.



WB0634 EZ Access Changing Cabinet 6

Economical, mobile and loaded with features!



The top includes a 7"H changing well, contoured pad, safety strap and storage compartment. Underneath is one large open compartment on the left and two adjustable shelves on the right. Mounted on four heavyduty 4-inch locking casters.

31.5"W x 23.5"D x 38"H.
 [41"H with casters]. Weighs 96 lbs.
 READY TO ASSEMBLE

ACCESSORIES

112-745 Replacement Contoured Changing Pad 30"W x 16"D x 4"H. Weighs 5 lbs.

WB0721 EZ Clean Blue Changing Cabinet

Includes 7-1/2"H changing well, changing pad, safety strap and one paper roll. Two fixed storage shelves behind sliding doors. In blue only.

44.5"W x 21.5"D x 38.5"H. Weighs 132 lbs. READY TO ASSEMBLE



WB0648 EZ Step Up Toddler Changing Cabinet

Use your foot to pull out the ingenious stairway, then walk the child by the hand up to the changing table top. Behind the sliding doors is storage for supplies. Includes washable pad, safety strap, paper dispenser with tear-off bar and one paper roll.

43.5"W x 24.75"D x 37.5"H. Weighs 150 lbs.

ACCESSORIES

112-720 Replacement Changing Pad

42"W x 23.25"D x 1"H. Weighs 3 lbs.

110-455 Replacement Paper

Case of 12 rolls.

WB4646 Hang On The Wall Diaper Storage

Maximize available space! This storage cabinet includes a handy towel rod, attaches easily to the wall and holds dozens of diapers with plenty of room for all necessary changing supplies.

Weighs 35 lbs.



Mirrors foster a young child's self-awareness, curiosity and cognitive development. Our shaped acrylic floor mirrors encourage a first mover's mobility, coordination and confidence through exploration and play.

Mirrors

E

(D)

WB0220 Infant Floor Mirror Set

В

Includes one of all six floor mirror shapes.

Α

Dimensions vary with configuration. Weighs 110 lbs.

(A) WB0176 Ramp Infant Floor Mirror (Marcon 21.75"W x 21"D x 7.25"H. Weighs 16 lbs.

(B) WB0206 Low Square Infant Floor Mirror (Information of the state o C WB0167 Square Infant Floor Mirror 521.75"W x 21.75"D x 7.25"H. Weighs 22 lbs.

D WB0169 Quarter Round Infant Floor Mirror 21.75"W x 21.75"D x 7.25"H. Weighs 18 lbs.

(F) WB0159 Round Infant Floor Mirror w 21.75"W x 21.75"D x 7.25"H. Weighs 18 lbs.



WB2112 Infant Mirror Stand

Encourages little crawlers to navigate and get a first glimpse of themselves. The frame is constructed in sturdy birch plywood and can be used vertically or horizontally. The mirror is safe, shatterproof acrylic.

9.5"W x 8.25"D x 11.5"H. Weighs 5 lbs.



WB0338 Vertical Or Horizontal Mirror With Stand

This acrylic mirror is mounted in a rigid hardwood frame. The feet can be attached so that the mirror can stand vertically, too.

49"W x 11.5"D x 13.25"H. Weighs 11 lbs.



WB6128 Wall Mirror With Pull Up Bar

Toddlers love to watch while they pull themselves up. Five different shapes of acrylic mirrors. Mounts on the wall with screws [not provided].

47.25"W x 3.5"D x 29.5"H. Weighs 31 lbs.






See Also

WB1861 Toddler Kaleidoscope Play House Cube, page 35

MIRRORS

Shape Mirrors

Constructed in safe, shatterproof acrylic. Select the shape that best suits your classroom environment. Mounting hardware included.



WB6625 Square Mirror (75) 23.5"W x .125"D x 23.5"H. Weighs 6 lbs.



WB6626 Round Mirror

23"W x .125"D x 23"H. Weighs 6 lbs.



 WB6648

 Rectangle Mirror

 109
 47.5"W x .125"D x 23.5"H. Weighs 13 lbs.

Mood Mirrors

Help children identify, understand and express how they feel. Safe shatterproof acrylic mirrors can be hand held or wall mounted [hardware included].

16"W x .125"D x 14"H. Weighs 3 lb.



WB0035 Happy Face Mirror



WB0036 Sad Face Mirror



WB0037 How Do I Feel Today? Mirror



WB3567 Mood Mirrors 3-Pack Happy, sad and blank mirrors.

WB3569 Mood Mirrors 5-Pack

All five mirrors pictured.



WB0038 Surprise And Wonder Mirror



Angry Face Mirror

WB1847 Toddler Discovery Crawl Through Cabinet

Encourages early mobility and exploration! Babies and young toddlers crawl through the two large openings to explore their reflections in the acrylic mirrors mounted on each interior side wall [four total]. The cabinet surface height fosters a young child's confidence to go from crawling to standing, then take their first steps. Includes two clear plastic trays.

46"W x 14.75"D x 17"H. Weighs 48 lbs.



"Play gives children a chance to practice what they are learning." -Fred Rogers

WB0719 Triangle Mirror Tent A child's favorite!

We put shatterproof acrylic mirrors on the inside of all three panels of this triangle shaped cabinet to create a myriad of angles and viewpoints. Crawl inside and look at all the kaleidoscopic images of me!

> (195) 30.25"W x 17.25"D x 26.25"H. Weighs 30 lbs. READY TO ASSEMBLE



WB9960 Play Table With Mirror Top

A great work and play space for first walkers and toddlers. The shatterproof acrylic mirror top aids in the development of hand eye coordination and also provides the little ones a peek at themselves while at play. Three handy bins give you plenty of extra storage underneath.

40.5"W x 18"D x 16.5"H. Weighs 39 lbs.

WB1356 Jungle Tree

New design for 2021!

Children love the inviting tree image and shape with playful vines as a place of refuge for reading, imaginative play or just time away from the group. The open sides ensure that a child inside can be seen from any angle and all edges are rounded over and sanded smooth for safety. Satisfies every state requirement for a quiet space in Early Learning environments.

40.75"W x 37"D x 30.75"H. Weighs 58 lbs. READY TO ASSEMBLE

A Whitney Brothers original!

Play



WB0957 I-See-Me Toddler Mirror Cabinet

Handy storage plus a view of you. Includes a safe, shatterproof acrylic mirror on the front, two spacious mirrored storage compartments

on the back, and a 3-inch deep tray on top to keep playthings within easy reach.

🤠 31"W x 14.75"D x 18"H. Weighs 33 lbs.



WB2114 Little Bug Step and Ramp

First crawlers and little walkers will love the challenge of climbing the toddlersized stairs then navigating their way down on the opposite side. 16

 36.25"W x 16"D x 19.5"H. Weighs 30 lbs.

 READY TO ASSEMBLE



WB8115 Slide With Stairs and Tunnel

Here's a really great way to help toddlers learn to climb steps and then enjoy the ride down. It has a fun crawl-through tunnel, smooth, rounded corners and a slick polyethylene slide.

59"W x 16.5"D x 28"H. Weighs 59 lbs. READY TO ASSEMBLE

WB0880 Toddler Dress Up Center

Our stylish and sturdy dress up center will inspire toddlers to reenact the events in their daily lives in entertaining open-ended play. Features four safe hooks to hold costumes or props, a wide shelf or seat with ample storage compartment below, a safe acrylic mirror mounted on the side of the cabinet, and a wide sturdy base to prevent tipping.

> 15"W x 14.75"D x 36"H. Weighs 35 lbs. READY TO ASSEMBLE

WB1058 Hexagon Mirror Discovery Center

Six times the fun! Features safe, shatterproof acrylic mirrors on both sides of each panel and a raised lip along the top perimeter to keep toys and manipulatives organized. A wonderful space for children to play in, explore or enjoy quiet reflection.

34"W x 29.75"D x 28.5"H. Weighs 62 lbs. READY TO ASSEMBLE





WB0885 Dress Up Mirror Wardrobe

Features a full length shatterproof acrylic mirror for dress up play, a roomy compartment with four coat hooks and seating, and divided storage compartment below.

18"W x 18"D x 50.75"H. Weighs 53 lbs READY TO ASSEMBLE

WB1734

Mobile Dress Up Center With Trays and Mirror

The ultimate dress up center! Features doublesided design, a wide base for stability, seating platform, eight doubleprong hooks [four on each side] to hang an assortment of garments, a full length acrylic mirror and open storage compartments on top, under the seating platform, and in four vertical fixed shelves [trays included].

48"W x 23.5"D x 49.25"H. Weighs 115 lbs. **READY TO ASSEMBLE**





Woodscapes

Learning to become a biped is no easy task for an infant or toddler. It requires strength, balance and confidence. Our beautifully crafted blocks with tactile soft carpet entice the crawling infant to build needed large muscles and develop gross motor skills. Carpeted ramps, steps, concave and convex platforms provide transitions while cushioning a toddler's oops, bumps, and falls. Arrange the shapes any way you want and watch them explore, succeed and venture farther.



Our center-of-the-room unit consists of one of each of our Woodscape shapes and can be arranged in many different and creative configurations.

Weighs 102 lbs.

also sold separately

WB1470 Large Platform

weighs 17 lbs.



WB1471

Small Platform

(IDS) 20"W x 20"D x 4.5"H.





WB1472 Ramp 20"W x 29.5"D x 8.5"H. Weighs 19 lbs. WB1475 Steps 20"W x 20"D


WB1473

Hill Platform

Weighs 21 lbs.

20"W x 20"D x 11"H.

20"W x 20"[x 8.5"H. Weighs 17 lbs.



WB1474 Valley Platform

20"W x 20"D x 8.5"H. Weighs 16 lbs.

WB1359 Construction Site Table

What will they build today? This table is ideal for building anything with bricks or blocks and features handy storage underneath, plus a brick bin on one side for storing parts. The table surface has nubs that interlock with the blocks so everything stays nice and sturdy.

27.75"W x 21.5"D x 22"H. Weighs 34 lbs. READY TO ASSEMBLE



PLAY

WB1606 Big, Wide Discovery Table

A great play table for first walkers and toddlers. The handy lip along the perimeter prevents objects from falling, and the extra wide base provides stability as well as storage.

31"W x 31.5"D x 20"H. Weighs 44 lbs. READY TO ASSEMBLE

WB1713 Quiet Space Cubby

A simple but clever private space for a child to read, play, draw, color or curl up. Satisfies every state requirement for a quiet space in Early Learning classroom environments. Stand it on end to create a puppet theater, play house or whatever a child imagines.

19"W x 28"D x 14.75"H. Weighs 30 lbs. READY TO ASSEMBLE





WB0209 Two Sided Reading Pod

Each side provides a cozy, comfortable private reading seat that features book storage overhead, a comfy seat cushion attached by Velcro™ and side portal windows covered in safe, shatterproof yellow acrylic to allow light in and enable adult supervision.

23.5"W x 29.5"D x 48.25"H.Weighs 63 lbs. READY TO ASSEMBLE



WB2250 Flowered Reading Haven With Cushion

A versatile and engaging space for children! The cut-outs and whimsical graphics on one side invite children in. The comfy, padded seat coupled with access to books provides hours of socializing or quiet reading. The graphics feature our exclusive direct-print technology that won't peel, fade or yellow. Includes WB140-330 Red Hinged Seat Cushion.

50.5"W x 43"D x 33"H. Weighs 87 lb. **READY TO ASSEMBLE**



The Alone Zone -page 65



also sold separately WB0250P Flowered Reading Haven

50.5"W x 43"D x 33"H. Weighs 87 lb. READY TO ASSEMBLE

WB140-330 Red Hinged Seat Cushion

(1) 41"W x 13"D x 11"H, 3" Thick. Weighs 8 lbs. PLAY

Cubes

WB2120 Play House Cube With Floor Mat Set

Our six-sided Play House Cube was the very first one introduced into the market and satisfies every state requirement for a quiet space in Early Learning environments. A perfect place to learn ABC's or a comfortable, cozy space for privacy. Includes the WB0211 Blue Pad.

29"W x 30.5"D x 29"H. Weighs 48 lbs. READY TO ASSEMBLE

also sold separately

WB0210 Play House Cube 29"W x 30.5"D x 29"H. Weighs 43 lbs. READY TO ASSEMBLE

WB0211 Blue Pad

An annual Top 25 Best Seller! The Original



ACCESSORIES

WB1844 Mirror For WB0210 Play House Cube

WB0217 Toddler Play House Cube With Floor Mat Set

Our six-sided Toddler Play House Cube satisfies every state requirement for a quiet space in Early Learning environments and is a fun, inviting place for toddlers to play or a cozy, comfortable space to settle in with a blanket and pillow. Includes the WB0216 Blue Cushion.

23.5"W x 24.75"D x 23.5"H. Weighs 34 lbs. READY TO ASSEMBLE

also sold separately

WB0215 Toddler Play House Cube

23.5"W x 24.75"D x 23.5"H. Weighs 30 lbs. **READY TO ASSEMBLE**

WB0216 Blue Floor Mat 21.25"W x 22.75"D x 1"H.Weighs 4 lbs.



Kaleidoscope



WB1846 Kaleidoscope Play House Cube

Look at all the images of me! Mirrors foster a young child's self-awareness, self-esteem, curiosity and cognitive development. We attach four safe, shatterproof acrylic mirrors inside the bottom, top and two opposite sides of this six-sided cube cabinet to create a kaleidoscope of images and perspectives that invite children to crawl inside and explore.

29"W x 30.5"D x 30"H. Weighs 73 lbs. READY TO ASSEMBLE


Toddler Size!



WB1861 Toddler Kaleidoscope Play House Cube

24.75"W x 23.5"D x 24"H. Weighs 65 lbs. READY TO ASSEMBLE

Acrylic Top



WB2122 Acrylic Top Play House Cube With Floor Mat Set

The set includes our play house cube with a serene sky and clouds scene printed on an clear acrylic top panel and a fitted blue floor mat for comfort. A peaceful, calming place for children to read or curl up that also provides easy visibility for adult supervision. Satisfies every state requirement for a quiet space in Early Learning environments.

29"W x 30"D x 29"H. Weighs 46 lbs. READY TO ASSEMBLE

also sold separately

WB0212 Acrylic Top Play House Cube 29"W x 30"D x 29"H. Weighs 41 lbs. READY TO ASSEMBLE

WB0211 Blue Floor Mat





WB1761 Preschool Market Stand

This cute market stand features a colorful printed awning and multiple levels of space to store and display items just like the real thing. In front, the top shelf holds three blue plastic baskets [included] mounted at an angle to display market goods, and two fixed open shelves underneath provide storage and display options for even more items.

A high quality non-ghosting dry erase marker board announces daily specials and pricing. The back includes a cubby storage compartment behind the markerboard and one wide fixed shelf above two open fixed shelves.

33"W x 16.75"D x 48"H.
Weighs 63 lbs.



WB9265 Imagination Station

This large dramatic play piece can become a store front, display area, market stand, TV screen or anything children can imagine. Features large write and wipe surfaces on the front that add another opportunity for kids to express their creativity. Constructed in beautiful, durable birch plywood with a natural UV finish that can withstand rigorous use.

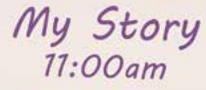
48.75"W x 14.75"D x 57.5"H. Weighs 83 lbs. READY TO ASSEMBLE





Now Showing





WB0965 Deluxe Puppet Theater With Marker Board

A colorful stage with curtains for an imaginative puppet show or show-and-tell. Dry erase marker boards on top and bottom announce the shows!

31.75"W x 12"D x 34.25"H. Weighs 20 lbs. READY TO ASSEMBLE



WB0048 The Puppet Tree

A perfect place to keep puppets organized and visible on 32 branches. The sturdy wide base prevents tipping.

18"W x 18"D x 49"H. Weighs 6 lbs. READY TO ASSEMBLE PLAY

Kitchens

Just like home and right-sized for toddlers!

Our **Let's Play** toddler collection brims with delightful character and features a fresh contemporary design, vibrant color and realistic details that will inspire hours of imaginative play. The stove knobs click when turned and the printed burners look real. The sink features a real chrome faucet, handles that move and a metal sink basin. The refrigerator door has satin chrome handles and is mounted on sturdy piano hinges that won't pinch fingers.

WB2220 Let's Play Toddler Sink and Stove

PLAY

(1) 31"W x 12.5"D x 23.5"H. Weighs 33 lbs.

WB2275 Let's Play Toddler Kitchen Combo

Save space and money with this all-in-one configuration.

www. 43"W x 13"D x 29.5"H. Weighs 62 lbs.











WB2245

WB2225 Let's Play Toddler Stove

14.75"W x 12.5"D x 23.5"H.
Weighs 22 lbs.

WB2235 Let's Play Toddler Sink

14.75"W x 12.5"D x 23.5"H. Weighs 22 lbs.

WB2245 Let's Play Toddler Refrigerator

14.75"W x 13"D x 29.5"H. Weighs 33 lbs.

NEW

A fresh design take on sensory exploration and creative play!

WB0384 Sensory Play Kitchen 6

Includes four recessed stainless steel mixing bowls in the center of the play surface flanked by ample workspace. A rack extends over the table surface with three doubleprong hooks to hold a funnel, pulley, hose, string, utensils or other items [not included] for interactive sensory exploration. Underneath are two open shelves with four plastic storage bins and lids for storage. Mounted on four heavy duty non-marking lockable casters.

42"W x 19.75"D x 40"H. Weighs 70 lbs. READY TO ASSEMBLE





WB6475 Contemporary Kitchen Combo

Save space without sacrificing features! The integrated refrigerator, sink and stove pack maximum play value in a limited footprint.

→ 48"W x 15.5"D x 35"H. Weighs 90 lbs.

WB6470 Contemporary Sink and Stove


The 24"H play surface and realistic details provide hours of inspired imaginative play for preschool-aged children.

34.75"W x 15"D x 26.5"H. Weighs 49 lbs.





PLAY



WB0781 Toddler Sink and Stove

Right-sized housekeeping fun for toddlers! Features a 20-inch height play surface, knobs that click, plastic faucet handles that turn and realistic details to inspire a toddler's imaginative play for hours.

29"W x 12.5"D x 33"H. Weighs 43 lbs.

WB0782 Toddler Kitchen Combo

A favorite among the toddler chef set! A scaled down version of the preschool size but still full of features that will inspire a toddler's creative play. Features a built-in microwave, stove top, deep sink and knobs that click. The open shelves provide easy access for small hands and doors are removed to prevent little fingers from getting pinched.

35"W x 12.5"D x 32"H. Weighs 49 lbs.





WB0770 Preschool Kitchen Combo A preschooler favorite!

Includes open microwave, refrigerator with ice maker, stove-top range, deep sink, and plenty of storage. Full length piano hinges and wider gaps on doors prevent little fingers from getting pinched.

48.5"W x 15"D x 38.75"H. Weighs 94 lbs.

ACCESSORIES



101-334 Replacement Red Sink for WB0770, WB0772, WB0781 and WB0782.

5"W x 11.25"D x 7.75"H Weighs 3 lbs.

WB0772 Preschool Sink and Stove

A fresh take on the hutch design with 23-inch height play surface, knobs that click and faucets that turn – just like at home!

34.75"W x 14.75"D x 39"H. Weighs 62 lbs.



PLAY

CONTEMPORARY

Fresh, modern style and realism for inspired play!

WB6400 Contemporary Kitchen Ensemble

Design, details and delight come together in this five-piece set that includes one of each item pictured below. ups

also sold separately

-22.00

a day with a state



WB6410 Contemporary Dishwasher and Microwave Oven

ups 19"W x 15"D x 34"H. Weighs 45 lbs.

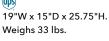


WB6420 Contemporary Stove

ups 19"W x 15"D x 25.75"H. Weighs 33 lbs.



WB6430 Contemporary Sink ups 19"W x 15"D x 25.75"H.



Ľ

WB6440 Contemporary Refrigerator

ups 19"W x 15"D x 35"H. Weighs 46 lbs.



WB6450 Contemporary Washer Dryer

ups 19"W x 15"D x 35"H. Weighs 42 lbs.





Collection

WB6400N Contemporary Kitchen Ensemble - Natural

Five-piece set in the warmth of classic natural wood includes one of each item pictured below.

95"W x 15"D x 35"H. Weighs 199 lbs.

also sold separately



WB6410N Contemporary Microwave And Dishwasher -Natural IP 19"W x 15"D x 34"H. Weighs 45 lbs.



WB6420N Contemporary Stove - Natural

19"W x 15"D x 25.75"H. Weighs 33 lbs.



WB6430N Contemporary Sink - Natural

19"W x 15"D x 25.75"H. Weighs 33 lbs.



WB6440N Contemporary Refrigerator -Natural

19"W x 15"D x 35"H. Weighs 46 lbs.



WB6450N Contemporary Washer And Dryer - Natural

See Also more Contemporary Kitchen options, page 39.

Classic Favorites! UNIT BLOCKS -page 46



"Play is the work of the child." -Maria Montessori

WB4375 Unit Blocks Cart and Blocks Set

We offer our popular WB4374 Unit Blocks Cart and WB0368 Beginner Blocks Set together at a savings of 8%. The blocks cart is designed for use by young children and includes four heavy duty casters for handy mobility. The Beginner Blocks Set includes 16 different shapes and 75 total blocks that feature a smooth natural finish and rounded edges for safety.

w 23.75"W x 11"D x 14.5"H. Weighs 54 lbs.

also sold separately

WB4374 Unit Blocks Cart **(**

This cute little cart makes picking up toys and blocks fun and easy! Includes four heavy duty casters.

🧓 23.75"W x 11"D x 14.5"H. Weighs 21 lbs.

WB0368 Beginner Block Set, page 46





PLAY

UNIT BLOCKS^{*} Building For Generations

1 Half Block 9 13 16 32 64 6 Pillar 4 6 8 16 32	2 Block 20 30 40 80 160 7 Half Pillar 4 6 8 16 32	6 12 24 48 8 Quarter Pilla	8 Quarter Pillar		4 Quadruple Block 2 5 6 12 24 9 Diagonal 4 6 8 16 32		5 Roof Board 4 8 16 10 Triangle 6 6 8 16 32		
11 Ramp 4 6 8 16 32	12 Column 6 6 8 16 32	13 Large Column		14 Large Switch		15 Gothic Door - 1 1 2 4			
16 Y Switch	17 Half Arch 1 1 1 2 4	18 Small Buttress		19 Circular Curve - 2 2 4 8		20 Quarter Circle22248			
21 Large Buttress 1 1 2 4 22 Roman Arch 1 1 2 4 Description and number of blocks included in each set									
23 Small Half Circle		Half Block	WB0368 9	13	WB0372 16	WB0371 32	WB0370 64		
1 1 1 2 4		Block	20	30	40	80	160		
	3	Double Block	6	12	24	48	96		
No.	4	Quadruple Block	2	5	6	12	24		
24 Half Circular Curve	5	Roof Board		2	4	8	16		
	6	Pillar	4	6	8	16	32		
1 2 4	7	Half Pillar	4	6	8	16	32		
	8	Quarter Pillar	4	4	8	16	32		
	9	Diagonal	4	6	8	16	32	l	
	10	Triangle	6	6	8	16	32		
	11	Ramp	4	6	8	16	32		
25 Double Switch Curve	12	Column	6	6	8	16	32		
1 2 4	13	Large Column		2	2	4	8		
	14	Large Switch		1	1	2	4		
	15	Gothic Door		1	1	2	4		
	16	Y Switch	1	1	1	2	4		
	17	Half Arch	1	1	1	2	4		
the second se	<u>18</u> 19	Small Buttress Circular Curve		1	1	4	4		
26 Double Roof Board	19	Quarter Circle	2	2	2	4	8		
2 4 8	20	Large Buttress	2	1	1	2	4		
	21	Roman Arch	1	1	1	2	4		
	23	Small Half Circle	1	1	1	2	4		
27 Double Triangle	24	Half Circular Curve			1	2	4		
- 2 2 4 8	25	Double Switch Curve			1	2	4		
	26	Double Roof Board			2	4	8		
28 Elliptical Curve	27	Double Triangle		2	2	4	8		
	28	Elliptical Curve			2	4	8		
2 4 8	29	Large Solid Half Circle		1	2	4	8		
	Tota	l number of blocks per set	75	118	170	340	680		
29 Large Solid Half Circle									
	Total	number of shapes per set	16	24	29	29	29		
- 1 4 8 -		Pounds per set	33 lbs.	59 lbs.	92 lbs.	184 lbs.	369 lbs.		
							* Importo	al	

* Imported

WB0510 Small Storage Cart 6

This handy cabinet will provide plenty of storage space for a variety of block sets. Heavy duty locking casters let you easily move the cabinet from place to place. Blocks are sold separately.

25"W x 14"D x 25.25"H. Weighs 40 lbs.

This storage cart is shown with our **WB0368**

Beginner Block Set, page 46

WB0515 Medium Storage Cart 6

This medium-sized cabinet is just the right size to hold plenty of blocks and has heavy duty locking casters for easy mobility. Blocks are sold separately.

38"W x 14"D x 25.25"H. Weighs 58 lbs.

This storage cart is shown with our **WB0369** Intermediate Block Set, page 46


WB0520 Large Storage Cart 6

This is the "Papa Bear" of block storage cabinets. It holds enough blocks for a whole crew of builders and easily rolls around to the next job site. Blocks are sold separately.

48"W x 14"D x 25.25"H. Weighs 65 lbs.

This storage cart is shown with our **WB0372 Quarter School Set**, page 46





WB1868 Mobile Art Center - Two Station Set

Inspire their next masterpiece! Our mobile art center provides two children a unique platform to express their views of the world. Includes removable two-sided dry erase marker board easel with clips, adjustable height paint tray and mobile base cabinet with plenty of storage for supplies.

24.5"W x 23.5"D x 52"H Weighs 59 lbs.



WB1865 Base Cabinet for Multi-Station Art Center **6**

Sturdy mobile base cabinet with plenty of storage for supplies.

顾 24.5"W x 23.5"D x 16.75"H. Weighs 42 lbs.



WB6800 Adjustable Double Easel

Our popular easel features heavy duty hinges on sturdy hardwood legs, two clips on each side to hold paper firmly, and adjustable height for children ages three and up. Each side is dry erase marker board.

w 23.75"W x 28"D x 48"H. Weight. 19 lbs.

WB1863 Toddler Adjustable Marker Board Easel

Two dry erase marker board panels and clips on solid maple frame with adjustable three-height plastic tray. Folds flat for storage.

23.75"W x 21.75"D x 36"H. Weighs 17 lbs.



ART

WB1758 Deluxe Mobile Art Supply Cart 6

Organize art projects and materials in a snap! There's plenty of thoughtfully designed storage compartments to organize your classroom art projects and materials, then roll the cart out of the way on heavy duty non-marking casters when not in use. Includes three clear plastic trays.

33"W x 24.25"D x 33"H. Weighs 108 lbs.



"Every child is an artist. The problem is how to remain an artist once we grow up."

-Pablo Picasso



WB1862 Window Art Easel

Art is a window to the world and this easel provides a unique platform

for two children to express their own views. The shatterproof acrylic panel in solid maple frame is mounted to plywood side panels with floor glides for sure-footed stability.

us 26.5"W x 14.5"D x 49.5"H. Weighs 29 lbs. READY TO ASSEMBLE

WB0285R Rolling Art Cart 6

A great solution for classroom clutter - just roll it over to the next art project! Two sides have shelves and compartments for supplies and paper. Another side has a deep bay for storing paper rolls. Four heavy duty casters make it very easy to roll around.

29.75"W x 24.5"D x 33"H. Weighs 78 lbs. READY TO ASSEMBLE



WB0724 Superbright LED Light Table Top 5 best seller!

Legs adjust easily to accommodate two heights.

25.5"W x 24.5"D x 24"H. Weighs 37 lbs. **READY TO ASSEMBLE**



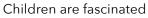
WB0717 Table Top LED Light Box

Top 15 best seller!

Use anywhere there's a flat surface and watch the fun begin!

24.5"W x 24.25"D x 6"H. Weighs 27 lbs.

WB1428 See-Through Sand Box for LED Light Table



by how their sand designs look when illuminated from underneath. Fits atop our light tables or light box.

w 20.25"W x 20.25"D x 4"H. Weighs 7 lbs.







Triangles

WB7724S Squares

Color Wheel Acrylic Shapes

A fun way to learn shapes, colors and how colors combine to make other colors. Safe rounded edges. Each: 5.5"W x 5.5"D x .125"H. Weighs 1 lb.

WB7780 Variety Pack - All Three Shapes

weighs 3 lbs.

Light Up Their World!

Ours were the first LED light tables in the Early Learning market and remain best sellers. Certified UL-listed in the US and Canada.

WB0742 Superbright Large LED Light Table

Top 15 best seller!

Our largest light table. Legs adjust easily to accommodate two heights.

43"W x 23"D x 24"H. Weighs 72 lbs. READY TO ASSEMBLE

See Also

WB0738 Nature View Radiant LED Light Table -page 5

WB0737 Whitney Plus Radiant LED Light Table -page 17

"Imagination is more important than knowledge."

-Albert Einstein

STEM & SENSORY





Ideal for Makerspace, STEM or STEAM supplies!

WB0152 Preschool STEM Cart

In front are three deep shelves with shallow, medium and deep Gratnell tray storage [all trays and three fitted lids included]. The back has top to bottom pegboard with a big vertical pocket shelf at the bottom for large papers and taller items or containers. A dry erase marker board atop the cart announces project themes or contents. Includes accessory package with 10 J-hooks, five plastic trays and five spring clips to organize tools and supplies. Mounted on four heavy-duty locking casters.

40"W x 21.5"D x 38.5"H. Weighs 100 lbs.

Sensory play for up to four preschoolers!



WB1775 Mobile Sensory Table With Trays and Lids

The clever design incorporates four clear surface-mounted plastic trays with lids that hold sensory materials for little hands to explore. Two fixed shelves below the table surface provide ample storage and make clean-up a snap.

33"W x 27"D x 24.5"H.
 Weighs 55 lbs.
 READY TO ASSEMBLE



"Our greatest natural resource is the minds of our children."

-Walt Disney



WB1854 Deluxe Toddler Sensory Table

Sensory play for toddlers!

Features sturdy construction and two surface mounted removable plastic trays with lids that hold sensory materials at just the right height for toddlers.

29.5"W x 18.5"D x 14"H. Weighs 24 lbs.



WB1679 STEM Activity Desk and Mobile Seating Storage Bins Set

The complete set includes WB1678 STEM Activity Desk and two WB1685 Mobile Seat and Storage Bins. See individual item descriptions below.

ups

48.5"W x 19.5"D x 24"H. Weighs 132 lbs. **READY TO ASSEMBLE**



also sold separately

WB1678 STEM Activity Desk

A real STEM activity desk for Early Learners! Our innovative desk has two bays to accommodate two students, a three-shelf center console that includes two Gratnell trays, high quality nonghosting marker board surface and a raised perimeter edge to keep manipulatives in place.

48.5"W x 19.5"D x 24"H. Weighs 84 lbs. **READY TO ASSEMBLE**

WB1685 Mobile Seat and Storage Bin 6

Ingenious mobile seating that's packed with features! The cushioned seat lifts off to reveal a roomy compartment that stores manipulatives, toys, supplies or other classroom materials and the rugged, lockable nonmarking casters provide mobility. There's even a removable marker board for messages, drawings or other classroom work.

18.5"W x 14.75"D x 16.5"H. Weighs 24 lbs.

ups



Bring the Outside In



WB2450 Nature Stand

Watch and learn as the plants grow! Our planting shelf provides an engaging way for children to learn about nature as they plant seeds, water the soil and follow the miracle of plant growth. Indoor use only. Includes 14 small potting trays and six tubes.

🥂 34"W x 12"D x 30"H. Weighs 26 lbs.

ACCESSORIES

030-900 Plastic Potting Trays 4.25"W x 4.25"D x 3"H. Weighs 1 lb.

030-901 Plastic Potting Lids 4.25"W x 4.25"D x .25"H. Weighs 1 lb.

030-910 Tall Plastic Tubes 1" Diameter x 5.5"H. Weighs 1 lb.

"When children come into contact with nature, they reveal their strength."

-Maria Montessori

WB1835 Mobile Garden Center 🌀

Ideal for STEM in Early Learning!

Bring nature into the classroom and engage children in hands-on learning about how plants grow when they plant seeds, water the soil and follow the evolution of plant life. Includes 28 clear plastic planting containers. Mounted on four heavy duty non-marking lockable casters for mobility and easily fits through standard door openings.

36"W x 19.5"D x 24.5"H. Weighs 66 lbs. READY TO ASSEMBLE



READING

Both sides of this two-sided mobile cabinet feature three open divided sections over three large storage compartments that provide an integrated storage and display solution for books, magazines, materials or other library supplies. Attach two more cabinets together using screws [provided] for pre-drilled holes located discreetly in the cabinet interior end panels to create a mobile library storage row! Mounted on four heavy duty 2-inch casters. Includes six self-adhesive vinyl nameplates and index cards for labeling.

Dogs

S & DOUG

Sears

WB1864 Connector Bench

Create a comfy, inviting reading area! This vinyl covered foam cushion bench with open storage underneath can be used alone or attached to our WB1821 Mobile Library Book Cabinet to create a

Cats

defined reading area and book storage area.

weighs 32 lbs.

37.75"W x 21.75"D x 30.75"H. Weighs 83 lbs.

Reading

WB0139 Two Sided Mobile Book Display Stand 🌀

A sturdy, compact mobile book display solution! Both sides of this rugged cabinet feature four overlapping tiered shelves that are angled slightly backward and include a lip to provide stable book display and maximum visibility. The cabinet is fully assembled and mounted on four heavy duty non-marking lockable casters.

36"W x 22.5"D x 28"H. Weighs 69 lbs.

Store, display and transport a ton of books!



HOP

WB4132 Deluxe Mobile Book Library



Put books at eye level and within easy grasp in the front, back, top or bottom shelf options of this versatile cabinet. Mounted on four heavy-duty non-marking lockable casters.

36"W x 14.5"D x 49.75"H. Weighs 98 lbs.





WB1037 Two Sided Book Transportation Center

Our two-sided book cart doubles your book storage capacity, and the lockable heavy duty casters make transporting the cabinet a snap.

39.5"W x 19.25"D x 36.5"H. Weighs 64 lbs.

WB0296

Eight Section Book Organizer 6

When you need to store a lot of books by category, here's the answer. Eight deep bays can hold even your largest books, and the lockable heavy duty casters enable easy movement from room to room. Eight self-adhesive plastic card holders are included.

48"W x 16"D x 29.5"H. Weighs 76 lbs.



WB0383

Mobile Book Storage Island 🌀

Talk about a mobile library! This sturdy two-sided cabinet has room for hundreds of books along with compartments underneath for magazines, supplies, etc. Features heavy duty non-marking lockable casters so one adult can move it around the room or school.

40.75"W x 19.5"D x 33.5"H. Weighs 77 lbs.



READING

WB6255 Big Book Display and Storage With Write and Wipe Back

Store oversized books in back and draw their favorite storybook pictures on the dry erase markerboard on the front. The easel lid holds an open book for display or reading at story time.

23.75"W x 14.75"D x 27.5"H. Weighs 38 lbs. READY TO ASSEMBLE



Open storage in back for even the largest books.





WB1788 Toddler Big Book O Display

Perfect for circle time!

The angled dry erase marker board and cleat holds an eraser, markers or book at just the right level for toddlers to follow along. In back, six removable dividers provide storage for really big books. Tapered design for stability and mounted on four heavy duty non-locking casters.

23.5"W x 19.75"D x 26"H. Weighs 38 lbs. READY TO ASSEMBLE



WB0136 Deluxe Two Sided Mobile 6 Book Display Stand



Deluxe in design, construction and features! This cabinet is packed

with intelligent storage that other models lack. The front features four angled cascading display shelves with a lip to provide stable book display and maximum visibility. The back includes one big vertical pocket shelf for larger books and a spacious open storage compartment underneath. Mounted on four heavy duty non-marking lockable casters.

w 36"W x 14.5"D x 28"H. Weighs 56 lbs.



Book Display

Put access to books at infant and toddler level. Premium quality construction and no-tip design. Two graduated height fixed shelves in front and a single vertical book pocket in back for taller books.

www. 24"W x 10"D x 7.25"H. Weighs 14 lbs.

WB0502R Two Level Book Carousel

Two shelves hold books for fun, fast and easy browsing.

weighs 46 lbs. **READY TO ASSEMBLE**



WB2113 Wall Mounted Book Shelf

A popular economical book display unit that holds a load of books in a slim, wall-mounted profile that's accessible by children and adults.

931"W x 5.5"D x 56"H. Weighs 25 lbs. **READY TO ASSEMBLE**



"Receive the children in reverence, educate them in love, and send them forth in freedom."

-Rudolph Steiner, founder of Waldorf Education



Throw a curve at layout challenges! 6

Utilize space around classroom corners and partitions with our straight and quarter-round mobile cabinets to form half-circles, U-shapes and other configurations.

(A) WB0655 Curve-In Mobile Storage Cabinet

> ↓ 41"W x 11.75"D x 24"H. Weighs 41 lbs.

(B) WB0653 Straight Back Mobile Storage Cabinet

> 47.25"W x 11.75"D x 24"H. Weighs 51 lbs.

© WB0651 Curve-Out Mobile Storage Cabinet

41"W x 11.75"D x 24"H. Weighs 43 lbs.

WB4436 New Wave Melamine Book Display

Four shelf, single-sided design is economical, easy to clean and puts books within easy reach.

37"W x 14.5"D x 30.5"H. Weighs 50 lbs. READY TO ASSEMBLE



Bin shelves are open on both sides!




Perfect for classroom instruction and activities!

WB1768 Magnetic Write and Wipe Mobile Cabinet

The front is a high quality magnetic dry erase board with four fixed shelves and four plastic trays included. The back includes four spacious storage compartments for oversize items. Mounted on six heavy duty non-marking lockable casters.

50"W x 14.25"D x 35"H. Weighs 89 lbs.



WB0178 Bentwood Back Chair*

Constructed in solid hardwood with a seat height of 11.5 inches. 13.25"W x 11.5"D x 19.25"H. Weighs 7 lbs.





design!

IIDA award-winning

CR2512N Whitney Plus 12H Chair

See page 17 for color and size options.

Crafted in 1-inch thick birch plywood

with a flowing, contoured design and a custom palette of three contemporary color options to brighten any room environment.

13.75"W x 17"D x 23.5"H. Weighs 13 lbs.

WB0182 Stool

The 12-inch diameter, 20-inch seat height of our stool provides Early Learners a different seating option to engage in classroom activities.

12"W x 12"D x 20"H. Weighs 9 lbs. **READY TO ASSEMBLE**

See Also

WB2180 Stand Up Table With Two Stools Set Buy the set and save! -page 68





WB1685 Mobile Seat and Storage Bin -page 54





CHAIRS & SEATING

WB8010 Comfy Reading Nook

Low to the floor and extra comfy for reading time or just hanging out. Plenty of book storage in the back.

Each unit is 24"W x 29"D x 18"H. Weighs 25 lbs. **READY TO ASSEMBLE**

WB8510 Comfy Reading Nook Set

Set includes 5 units as shown below.

92.5"W x 50.75"D x 18"H. Weighs 125 lbs. READY TO ASSEMBLE



WB0971 Comfy Reading Couch

Come sit and visit, read or relax! Features a 10.75-inch seat height, comfy 3-inch cushion and clever built-in book storage behind that invites children to settle in, grab a book and read. Place against a wall, as a space divider, or put two together back-to-back.

42.5"W x 19.5"D x 22"H. Weighs 51 lbs.



WB5533 Child's Rocker

Child-sized version of our solid hardwood rocking chair. Seat height 12".

15.5"W x 22"D x 28"H.
 Weighs 13 lbs. READY TO ASSEMBLE

WB5536 Adult Rocker

Solid hardwood adult rocking chair in timeless, classic style. Four bolts attach the base to the seat frame for easy assembly. Seat height 16".

21"W x 24"D x 43"H. Weighs 34 lbs. READY TO ASSEMBLE

WB0240R The Alone Zone

A great place for a time out from a busy day! Children are drawn into the cozy, comfortable, private reading chair that features book storage above and a built-in backcase on the backside that's designed to prevent climbing. The side porthole windows are covered in safe, shatterproof yellow acrylic to allow light in and provide easy viewing for supervising adults. Satisfies every state requirement for a dedicated quiet space in Early Learning classrooms. Seat cushion included.

23.5"W x 27.5"D x 48"H. Weighs 74 lbs. READY TO ASSEMBLE

See Also

WB0209 Two Sided Reading Pod -page 33





Book storage on back.

TABLES & DESKS



WB0355 Mobile Tablet Desk - Single **(**

Rich in features, economical in price! The design places a tablet computer securely under lock and key at an ergonomically correct viewing height and angle for Early Learners at the lowest price in the market. The 9"W x 7"H opening in the desk surface accommodates popular tablet models including the iPad2[°], iPad3[°], and iPad4[°] and the elegantly simple mounting system makes it easy to install or remove devices.

ps 27"W x 21.5"D x 23.25"H. Weighs 43 lbs. READY TO ASSEMBLE

seating sold separately -page 19



WB0483 Adjustable Computer Desk

Sturdy and wide adjustable computer desk grows right along with children! Clever design accommodates two tower computers in a protected storage bay below the desk surface to create a functional modesty panel without compromising access to computers. Table height adjusts to 26", 28" or 30" and keyboard surface height adjusts to 20", 22" or 24." Locking casters included.

50"W x 23.75"D x 30.25"H. Weighs 67 lbs. READY TO ASSEMBLE

WB1727 Convertible Desk

Award winning design!

Our stylish desk converts easily, securely and without the use of tools from a sitting height to a standing height so young learners aren't sedentary, use good posture and stay engaged in classroom activities. The desk surface height adjusts from 22" to 29-1/2" in 1-1/4" increments.

24.5"W x 19.75"D x 22"H. Weighs 45 lbs.



seating sold separately, page 19 and 63



Tables Desks



WB0183 Stand Up Table

A taller table to accommodate flexible Early Learning environments. The 28-inch height table surface is mounted on four angled 1-1/4-inch square solid maple legs.

ps 29.5"W x 29.5"D x 28"H. Weighs 25 lbs. READY TO ASSEMBLE

WB2180 Stand Up Table With Two Stools Set

Buy the set and save!

Children each learn differently, so more seating options means they stay comfortable and engaged.

29.5"W x 29.5"D x 28"H. Weighs 43 lbs. READY TO ASSEMBLE



WB1816 Mobile Collaboration Table With Trays

The oval design enables up to four preschoolers to sit or stand at the 24"H table and the unique X-shape base provides clever storage under the table surface. Four trays included. Mounted on locking casters.

36"W x 29.5"D x 22"H. Weighs 46 lbs. READY TO ASSEMBLE

TABLES & DESKS

WB0180 Table and Two Chair Set

The top of our 28-inch diameter round table is constructed in birch plywood and the legs are solid maple to provide superior strength and durability. The chair is constructed in solid maple with a seat height of 11.5 inches. The set includes one table and two chairs.

Total weight - three items 33 lbs. READY TO ASSEMBLE

also sold separately

WB0178 Bentwood Back Chair*

13.25"W x 11.5"D x 19.25"H. Weighs 7 lbs.



WB0179 Round Children's Table 28"W x 28"D x 21"H. Weighs 21 lbs. **READY TO ASSEMBLE**

WB0181 Toddler Flower Table and Two Toddler Chairs Set

29.5"W x 29.5"D x 15"H. Weighs 44 lbs. **READY TO ASSEMBLE**

also sold separately



WB1856 Toddler Chair 7H

(13"W x 12.5"D x 18.5"H. Weighs 10 lbs.

WB1857 Toddler Flower Table 15H

29.5"W x 29.5"D x 15"H. Weighs 24 lbs. **READY TO ASSEMBLE** A library or media carrel designed for Early Learners!

WB1867 Two Student Adjustable Library Desk

The surrounding two sides and front panel provide a personal space for one child on either side to read, listen to media, draw, create or enjoy quiet time without obstructing adult supervision. Includes two storage compartments in the middle divider, adjustable desk surfaces in 2-inch increments from 18 - 22 inches high, an exterior wall-mounted book display shelf and an attractive curved panel design. Floor glides included. Connect two or more together [hardware included] to create a defined activity pod area!

[1] 31"W x 37.5"D x 29.75"H. Weighs 56 lbs. READY TO ASSEMBLE

Connect two together!



Cubbies Lockers



WB9972R Eight Cubby Backpack Storage Cabinet

Eight spacious cubby compartments proportioned to keep footwear, toys, lunch boxes or backpacks separate, organized and easily accessible by children. Constructed in birch plywood and ships ready-to-assemble.

48"W x 14"D x 31"H. Weighs 65 lbs. **READY TO ASSEMBLE**

WB9982 12 Cubby Backpack Storage Cabinet

Twelve spacious cubby compartments stacked in three rows of four compartments across. Combine two cabinets for a complete wall of classroom storage. Birch plywood construction is fully assembled for a beautiful finished furniture look.

48"W x 14"D x 44.5"H. Weighs 102 lbs.





WB0716 Four Section Locking Backpack Storage


This solid, strong and secure locking storage cubby system provides a central location to store backpacks and other valuables. One cabinet is a single row of four cubbies. Fastening hardware included for stacking more than one row high.

47.5"W x 15.75"D x 24.75"H. Weighs 81 lbs.

"Children are to be respected and I respect them deeply. They've taught me an awful lot."

-Fred Rogers

Soft close hinges!



WB1056 Double Row Wall-Mount Coat Rack

A great way to organize lots of coats and backpacks in a small space. Features 12 hooks for clothing, hats, and mittens, plus there's a handy shelf to accommodate lunch boxes and many other belongings.

48"W x 11.75"D x 22"H. Weighs 47 lbs.

WB0358 Pyramid Storage Cabinet

Stylish and innovative! The open shelving enables the cabinet position to be reversed and the lip atop each graduated section securely holds manipulatives, toys, and what-not. Put two or more cabinets together as a stylish room divider with functional storage.

41.5"W x 18.5"D x 35.5"H. Weighs 84 lbs.



WB3904 Preschool Eight Section Coat Locker With Trays

Preschool-sized version of WB3404. A8"W x 14"D x 42"H. Weighs 105 lbs.

WB3404 Toddler Eight Section Coat Locker With Trays

Four spacious compartments each include two double prong hooks to accommodate eight preschoolers. Below the seating shelf are two cubby storage compartments with trays. Floor glides and wall bracket connector included.

48"W x 14"D x 34.5"H. Weighs 91 lbs.

WB1817 Rest Mat Storage Cabinet

Features eight vertical divided partitions above eight fixed cubby compartments to store rest mats, blankets, cushions, footwear and a snuggly plush animal or two in one cabinet. Accommodates eight 140-335 Blue Folding Rest Mats, sold separately.

60"W x 15.5"D x 50.5"H. Weighs 149 lbs.

ACCESSORIES

140-335 Blue Folding Rest Mat

Our four-fold rest mat features vinyl-covered foam padding with sealed seams that prevent the spread of germs and bacteria within the mats.

FLAT 48"W x 24"D x 1"H. Weighs 4 lbs.







Check it out! Includes wall bracket



WB0186 Single Section Coat Locker

This two section coat locker integrates seamlessly with our bestselling WB0196A 10 Section Coat Locker or can be combined with other WB0186 lockers to create the coat locker solution that's exactly right for your room environment. Each upper and lower section includes a single sturdy rounded-over hook and separate cubby storage compartments.

with the second second



WB0196A 10 Section Coat Locker

Need compact coat locker storage? Here's an inventive solution! This locker has 10 separate coat storage compartments, each with a single sturdy coat hook and separate compartments for footwear, backpacks, binders and anything else. Ships fully assembled.

60.5"W x 14.75"D x 48"H. Weighs 145 lbs.

101-320 Clear Letter Tray

Fits storage compartment in WB0196A. Purchase separately.

WB0112 Five Section Coat Locker

Our five-section coat locker has seating and storage for backpacks, boots, lunchboxes, coats, hats, scarves and more. Ships fully assembled.

54"W x 11.75"D x 48.5"H. Weighs 99 lbs.



WB0128 Four Section Coat Locker

48"W x11.75"D x 48.5"H. Weighs 85 lbs.

Check it out! — Includes wall brackets and ¼-inch back panel.

WB0192 Five Section Seated Coat Locker

Our stylish and functional five-section locker has an extended base for seating, plus it keeps coats, footwear and lunch boxes organized in separate compartments. Each section has its own seat, and each coat compartment has two sturdy single hooks. Ships fully assembled.

54"W x 14"D x 48"H. Weighs 104 lbs.





WB1820 Mobile Backpack and Tray Cabinet 6

This three-column mobile cabinet features generous proportions and intelligently integrated storage solutions to satisfy every classroom storage need. The left and right columns each feature a single fixed shelf that provides four extra large storage compartments and the center column includes drawer glides that accommodate four shallow and four medium Gratnell trays [all included].

40.5"W x 18"D x 44.5"H. Weighs 107 lbs.

WB1671 10 Cubby Mobile Tray Storage Cabinet 6

Stylish, sturdy and stable mobile cabinet features 10 spacious cubbies in a vertical configuration where space limits might be a factor. Includes 10 Gratnell trays that provide ample storage for backpacks, lunchboxes, boots, hats and a favorite toy or two. Heavy duty casters included.

27.25"W x 18"D x 42"H. Weighs 103 lbs.

ACCESSORIES



101-289 Gratnell Shallow Tray 12.25"W x 17"D x 3"H. [For WB1671]



101-290 Gratnell Medium Tray 12.25"W x 17"D x 6"H. [For WB1820]

"If humanity is to live in a socially right way, humanity must educate its children in a socially right way."

-Rudolph Steiner, founder of Waldorf Education

Storage Cabinets



Clear Tray Single Column Storage Cabinet

14"W x18"D x 25.5"H. Weighs 40 lbs.

Clear Tray Double Column Storage Cabinet

27.25"W x 18"D x 25.5"H. Weighs 62 lbs.

WB7003 Clear Tray Triple Column Storage Cabinet

40.5"W x 18"D x 25.5"H.Weighs 87 lbs.



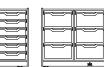
Casters

included

54"W x 18"D x 25.5"H. Weighs 98 lbs.

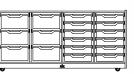
A collection of versatile mobile storage cabinets with trays for all your classroom materials and supplies.





WB7002

WB7003



WB7004



WB0909T Nine Tray Storage Cabinet

40.5"W x 18"D x 27"H. Weighs 94 lbs.
 WB0912T

These **Top 50 best sellers** include trays and casters.

A 46



40.5"W x 18"D x 34.5"H. Weighs 120 lbs.



ACCESSORIES 101-290 Gratnell Medium Tray 12.25"W x 17"D x 6"H.



s.

WB0915T **15 Tray Storage Cabinet** ↓ 40.5"W x 18"D x 42"H. Weighs 150 lbs.

Versatile cabinets with a range of shelves and sizes to solve your storage needs



WB1410 **12 Cubby Storage Cabinet** 29"W x 14"D x 30"H. Weighs 68 lbs.

WB0553 Basic Single Storage Shelf Cabinet 24H

48"W x 11.75"D x 24"H. Weighs 51 lbs.





48"W x 14"D x 30"H. Weighs 100 lbs.



Whitney Plus

Whitney Plus Cabinet, page 18



Fold and Roll

Fold and Roll Cabinets roll easily into place on heavy duty casters

WB0552 Fold and Roll Storage Cabinet 24H



↓ Fully opened dimensions: 96"W x 11.75"D x 24"H. Weighs 100 lbs.

Compact mobile storage that opens, close, locks and rolls out of the way.

WB0352 Fold and Roll Storage Cabinet 30H

0

Fully opened dimensions: 96"W x 11.75"D x 30"H. Weighs 106 lbs.



WB3252 20 Tray Fold and Roll Storage Cabinet

One side provides ample space for toys, and the other side organizes books or other classroom materials in 20 clear trays [included]. Rolls easily into place on heavy duty casters.

æ

Fully opened dimensions: 96"W x 14"D x 31"H. Weighs 167 lbs.

WB0702 24 Tray Tower 6

When floor space is precious this mobile 24-cubby tower fills a tall order. The tower is constructed in sturdy birch plywood and includes 24 clear trays and heavy duty non-marking lockable casters for mobility.

↓ 28.5"W x 24"D x 41.75"H.
 Weighs 139 lbs.

ACCESSORIES

101-474 Clear Plastic Tray 10.5"W x 13"D x 5"H. [for WB3252]

101-475 Clear Plastic Tray 13.5"W x 7.75"D x 5"H. [for WB0702]



Mobile Shelf Cabinets (6)



In photo:

WB1853 36" Tall Shelf Cabinet

Choose your height!

All cabinets are mounted on casters, ship fully assembled and include wall attachments for safety [except **E** and **F**].

A WB1843 54H Shelf Cabinet

Features one fixed and three adjustable shelves.

48"W x 15"D x 54"H. Weighs 113 lbs.

B WB1849 48H Shelf Cabinet

Features one fixed and three adjustable shelves.

48"W x 15"D x 48"H. Weighs 108 lbs.

C WB1850 42H Shelf Cabinet

Features one fixed and two adjustable shelves. 48"W x 15"D x 42"H. Weighs 93 lbs.

D WB1853 36H Shelf Cabinet

Features one fixed and two adjustable shelves.

48"W x 15"D x 36"H. Weighs 78 lbs.

E WB1851 30H Shelf Cabinet

Features one adjustable shelf.

48"W x 15"D x 30"H. Weighs 63 lbs.

F WB1852

24H Shelf Cabinet

Features one adjustable shelf.

48"W x 15"D x 24"H. Weighs 58 lbs.

В

С

D

E

F



Pictured: Two WB1791 cabinets connected with one WB1792 corner cabinet

Clear Acrylic Back Cabinets

Combine and connect these acrylic back cabinets without the use of unsightly plastic fasteners to create a divided area layout in the warmth of wood with crisp, pleasing lines. Available in three heights. Discreet pre-drilled holes and hardware included. Corner cabinets do not have acrylic backs.

Three size combinations!



WB1797 Acrylic Back Storage Cabinet 36H

Three fixed shelves provide three divided storage com-partments on both the upper and lower shelves and two spacious compartments on the middle shelf.

(1.1.75"D x 36"H. Weighs 67 lbs.

WB1798 Corner Storage Cabinet 36H

Three fixed shelves provide handy corner storage.

(11.75"W x 11.75"D x 36"H. Weighs 25 lbs.





WB1789 Acrylic Back Storage Cabinet 30H

Two fixed shelves provide three divided storage compartments on the upper shelf and two spacious compartments on the lower shelf.

48"W x 11.75"D x 30"H. Weighs 56 lbs.

WB1790 Corner Storage Cabinet 30H

Two fixed shelves provide handy corner storage.

(III.75"W x 11.75"D x 30"H. Weighs 20 lbs.



11.75"W x 11.75"D x 24"H. Weighs 18 lbs.

Two fixed shelves

provide handy

corner storage.

WB1791

Cabinet 24H

the lower shelf.

æ

WB1792

24H

Acrylic Back Storage

Two fixed shelves provide

three divided storage compart-

two spacious compartments on

ments on the upper shelf and

48"W x 11.75"D x 24"H. Weighs 51 lbs.

Corner Storage Cabinet



WB1564 Communication and Storage Center

The ultimate classroom organizer! This versatile cabinet features 16 removable folder partitions atop 16 assorted color-coordinated storage trays [included] that make classroom organization a snap. Ships fully assembled.

48.5"W x 14.25"D x 47.25"H. Weighs 98 lbs.







WB0540 Hanging Bag Media Storage

The perfect solution to organize and protect books, audio cassettes, CDs or manipulatives in a hanging format on solid maple dowels for easy viewing and access. Bags not provided.

929.75"W x 16.75"D x 52.75"H. Weighs 55 lbs. READY TO ASSEMBLE

WB7128 Parent Teacher Communication 6 Center

Features 20 clear Gratnell trays in a convenient mobile cabinet. Perfect for notes, artwork or any kind of communication between parents and teachers. Name tags can be also adhered to the clear trays for easy identification [not included].

27"W x 18"D x 42"H. Weighs 109 lbs.

ACCESSORIES



Need to put articles under lock and key?



WB3535

Lockable Wall Mounted Cabinet

This hang on the wall cabinet features two fixed shelves, lockable doors and is approximately the size of a typical kitchen cabinet. Mounting hardware not included.

36"W x 14.75"D x 36"H. Weighs 90 lbs.

WB9698 Sliding Doors Storage Cabinet

The doors of this cabinet slide easily to cover the spacious interior cabinet and provide a great place to hide clutter or store books, toys, blocks or whatever needs to be stored away.

40.5"W x19.75"D x 32"H. Weighs 90 lbs.





WB1414 Lockable Supply Cabinet

Need to put articles under lock and key? Here's a safe and sound storage solution that features a convenient size with two fixed shelves proportioned to store supplies, electronics, personal items or anything that needs to be secure. 33"W x 18"D x 37"H. Weighs 79 lbs.



WB0809 Nine Cubby Storage and Teaching Center 6

One side features nine spacious storage compartments, and the other side includes a large write and wipe white board to display lessons or for preschoolers to create larger than life illustrations. Includes casters for mobility and footings for added stability.



36.5"W x 17.5"D x 50.5"H. Weighs 86 lbs.

WB1757 Mobile Communication Station

The ultimate classroom assignment organizer! This versatile two-sided storage cabinet features 24 removable slotted folder partitions on each side [48 total] that make organizing classroom assignments a snap [folders not included]. Heavy duty non-marking casters enable the cabinet to roll out of the way when not in use.

18.75"W x 24.5"D x 38"H. Weighs 95 lbs.





TeacherFurniture

WB9202 Tall and Wide Storage Cabinet

There's plenty of storage on two fixed and two adjustable shelves in this lockable maple melamine cabinet. Doors are hung on heavy duty soft-close hinges.

B 36"W x 23.5"D x 72"H. Weighs 226 lbs. READY TO ASSEMBLE

WB1712 Classroom Mobile Communication Station

Versatile mobile teaching center! Features a large work surface, three fixed shelves in back, four cubby compart-

ments and trays with 12 adjustable slotted dividers on each side, and a high quality dry erase marker board in front at the proper viewing level for young children. Locking casters included.

35"W x 27.5"D x 40.75"H. Weighs 148 lbs.







WB0984 Mail and Message Sign-In Center

The 24 mail slots organize papers for parents, children and teachers. Post daily announcements on the dry erase marker board [clips included].

顾 24.5"W x 1

24.5"W x 14.75"D x 46.5"H. Weighs 78 lbs. **READY TO ASSEMBLE**





WB1425 Medicine

Or First Aid Wall Mount Cabinet

Contents are easily viewed in this lockable cabinet. Includes RX and First Aid decals.

顾 17"W x 7.5"D x 23.5"H. Weighs 21 lbs.

The **Teachers**

Thoughtfully designed furniture for Early Learning educators that coordinates with your classroom.

WB1819 Teachers Work Station Cabinet

Ample storage in the upper and lower sections and a clever folddown door in the middle section that provides a unique work surface and supports up to 100 lbs. Soft close hinges and satin chrome door pulls match all other pieces in the collection.

36.5"W x 18.75"D x 70"H. Weighs 164 lbs.



"Our task is to help children communicate with the world using all their potential ... and to overcome any obstacle presented by our culture."

- Loris Malaguzzi, founder of Reggio Emilia

Collection

WB1810 Teachers Wardrobe With Trays and Locking Door

Three column format organizes graduated tray storage in the left column [trays included] and four roomy open compartments in the center column. Behind the locking door on the right is a full-length locker with double prong coat hooks on the left and right interior walls and ceiling. Wall brackets included.

40.5"W x 18.5"D x 58.75"H. Weighs 150 lbs.

WB1811 Teachers Rolling Stool With Trays

Padded mobile seat with tray storage [included] puts teacher at the ideal height for reading or presenting to curious young minds. Mounted on four locking casters.

14.5"W x 18.5"D x 16.5"H. Weighs 26 lbs.





WB1809 Teachers Desk With Trays and Locking Door

Double pedestal desk includes generous work surface area with a grommet for cables, power cords or phone line. The left pedestal includes the trays show. The right pedestal includes a deep open compartment with one adjustable shelf behind a locking door mounted on softclose hinges. Modesty panel and four locking casters included.

57.75"W x 26"D x 31"H. Weighs 123 lbs. READY TO ASSEMBLE

VISIT REGULARLY-

it's the best way to keep informed about our newest products!!





CATALOG

OUR LIFETIME WARRANTY



ASSEMBLY VIDEOS



REGISTER YOUR

PRODUCT



PREVENT TIP OVER -ANCHOR ITI

Hints and hacks to help you assemble our products, linked directly from the home page.



Check it out!

Intuitive navigation, robust search capability, room planner functionality, and a crisp design sum up the experience waiting for you. WhitneyBros.com





Floor Standing Dividers

Safe, effective clear acrylic partitions for use between cribs, desks, tables, literacy furniture and bench seating in Early Learning environments. Provides maximum visibility and the opening at the base promotes air circulation.

Floor Standing Acrylic Partition 48W

48"W x 10"D x 49.5"H. Weighs 38 lbs. READY TO ASSEMBLE

WB0534 Floor Standing Acrylic Partition 25W

25"W x 10"D x 49.5"H. Weighs 22 lbs. READY TO ASSEMBLE

Tabletop Dividers

A clear acrylic panel fits into a slotted plywood base and extends left or right as needed. Removable for easy cleaning and storage. Ideal for use on our desks and round, square or rectangle tables.

WB0514 Tabletop Acrylic Partition 18W

18"W x 6"D x 23.25"H. Weighs 8 lbs. READY TO ASSEMBLE

WB0531 Tabletop Acrylic Partition 23W

23"W x 6"D x 23.25"H. Weighs 9 lbs. READY TO ASSEMBLE

WB0532 Tabletop Acrylic Partition 46W

46"W x 6"D x 23.25"H. Weighs 17 lbs. READY TO ASSEMBLE WB0533



Nature View Floor Standing Partition Available in two sizes. -page 5



DIVIDERS & ACCESSORIES

WB0221 Green Floor Mat

Soft green vinyl floor pad fits perfectly into our WB0442 Nature View Play House Cube. Helps provide cushioning and comfort for a child's private reading and play area.

28.75"W x 27.5"D x 1"H. Weighs 5 lbs.



WB0222 Green Floor Mat

Soft green floor pad fits perfectly into our WB0504 Toddler Nature Reading Retreat. The vinyl covered cushion provides durable comfort for a child's private reading or play area.

w 21.25"W x 22.75"D x 1"H. Weighs 4 lbs.

A WB0081 Potty Step

An ingenious necessity for pottytrained little folks who need an extra lift. The step includes no-slip treads and is contoured to fit snugly and provide just the right height to enable little ones to use a regular toilet.

9.75"W x 14.75"D x 7.5"H. Weighs 11 lbs. READY TO ASSEMBLE

B WB0086 Step Up-Low Stairs

These steps are for older children who are more sure footed yet not tall enough to reach places. It has smooth rounded corners and non-skid treads for added safety.

19"W x 16"D x 14.75"H. Weighs 19 lbs.

C WB0088 Step Up-Tall Stairs

The tall sides and convenient hand-holds make it easy for the child to grab, providing for an extra safe and confident climb. Each step is trimmed with two strips of nonskid material and all the edges are rounded and smooth.

19"W x 16"D x 35.5"H. Weighs 27 lbs. READY TO ASSEMBLE







ALL ACCESSORIES SHIP **GROUND**

	Item #	Accessory DescriptionDimensions/Weight
	030-900	Clear Plastic Deli Container
	030-901	Clear Plastic Lid
	030-910	Clear Plastic Test Tube 1 1/2 Oz
-	101-286	F1 Plastic Tray – Green
41	101-287	Three Section Tray Insert
-	101-289	F1 Plastic Tray Translucent
	101-290	F2 Plastic Tray Translucent
1	101-291	F2 Plastic Tray - Green
	101-292	F3 Plastic Tray Translucent
P	101-320	Clear Letter Tray
-	101-331	Plastic Tray – Red
1	101-333	Super Tote Tray - White
	101-334	Super Tote Tray - Red
	101-474	Plastic Tray - Clear
	101-475	Plastic Tray - Clear
	110-455	Exam Paper Roll Case
	112-720	Royal Blue Changing Pad
P	112-745	White Contour Changer Pad

	Item #	Accessory Description	Dimensions/Weight
0	112-766	White Crib Mattress Crib mattress for series WB9500 cribs. One year warranty.	
	112-770	White Crib Sheet. Fitted sheet for model WB112-766 Crib Mattress. White cotton/polyester ble	38.25"W x 24.25"D x 3"H. Weighs 1 lbs. nd, one sheet per package.
	112-880	White Changer Pad Replacement white vinyl covered foam pad fitted for changing cabinet mode	
-	140-335	Blue Fold-Up Rest Mat Vinyl covered four-fold foam pad with sealed seams. Fits WB1817 Rest Mat C	48"W x 24"D x 1"H. Weighs 4 lbs. Cabinet.
	WB0211	Blue Floor Mat Fitted blue vinyl floor pad for WB0210 Play House Cube.	
	WB0216	Blue Floor Mat Fitted blue vinyl floor pad for WB0215 Toddler Play House Cube.	21.25″W x 22.75″D x 1″H. Weighs 4 lbs.
	WB1341	Changing Table Durable Molded Top White replacement top for changing cabinet models WB0688, WB0721.	46"W x 21"D x 8.5"H. Weighs 18 lbs.
	WB140-330	Red Hinged Seat Cushion Replacement seating pad for WB0250P Reading Haven, WB0971 Comfy Rea	
	WB140-340	Green Floor Mat Fitted green floor pad for WB0109 Nature Reading Haven.	37.75″W x 37.75″D x 1.5″H. Weighs 12 lbs.

Testimonials from leading designers

"I am always looking for opportunities to infuse our education design environments with gentle references to nature. The Nature View Collection by Whitney Brothers® is charming and well designed, utilizing images of prairie flowers and foliage in combination with natural wood. I have not seen anything similar to this unique collection and will definitely look for future opportunities to specify the brand."

Peggy Hoffmann, IIDA, LEED AP, REFP Design Principal FGM Architects "Our clients are especially demanding about the quality, competitive pricing and service of Early Learning furniture. Whitney Brothers® furniture effuses premium design and quality and an intuitive understanding of the specialized ergonomic and spatial needs of early learners, and we specify their products to our clients without hesitation and with complete confidence the brand delivers the best overall value, period."

Daniel A. Bisson, AIA HARRIMAN Architects + Engineers "Whitney Brothers® products exhibit remarkable quality and durability and are sensitively designed for the specific curricular, spatial, and aesthetic needs of our youngest learners. I recommend the brand to all my clients and strive to specify them on every early childhood project I am privileged to design."

Stephanie L. Sharkey, LEED AP Senior Project Designer, Architecture & Interiors Wight & Company

Indexby keyword

A-B-C

art pages 18, 48, 49 **acrylic** pages 2, 3, 6, 10, 17, 20, 24, 25, 26, 27, 29, 30, 33, 35, 49, 51, 65, 91

backpack pages 11, 13, 71, 76 **bench** pages 56, 91 **block** pages 32, 45, 46, 47 **book** pages 8, 33, 56, 57, 58, 59, 61, 65, 70 **cabinet** pages 2, 11, 22, 26, 27, 29, 47, 58, 61, 71, 72, 77, 78, 79, 80, 81, 82, 83, 84 **carousel** page 60

cart pages 45, 47, 49, 52, 58 **chair** pages 19, 63, 65, 69

changing cabinet pages 21, 22 **coat** pages 11, 13, 16, 29, 73, 74, 75, 89 **couch** page 64

communication pages 84, 86, 87

container pages 52, 55, 93 **crib** pages 20, 93, 94 **cubby** pages 12, 13, 33, 36, 71, 73, 74, 76, 79, 86, 87

cube pages 6, 17, 34, 35

D-E-F

desk pages 17, 54, 66, 67, 70, 89 diaper page 22 discovery pages 26, 29, 32 divider page7, 10, 11, 72 draw pages 48, 49, 59 dress up pages 29, 30 dryer pages 42, 43 easel pages 48, 49, 59 evacuation page 20



garden page 55 greenhouse pages 1, 3 haven page 8

J-K-L

jungle page 26 kitchen pages 38, 39, 40, 41, 42, 43 LED pages 5, 17, 50, 51 library page 56 light table pages 5, 17, 50, 51 locker pages 11, 71, 73, 74, 75 locking pages 16, 18, 20, 47, 52, 59, 66, 68, 71, 87, 89

M-N-O

magnetic page 62 mail page 87 market page 36 mat pages 6, 8, 17, 34, 35, 73, 92, 94 mattress page 20, 94 medicine page 87 message page 87 microwave pages 40, 41, 42, 43 mirror pages 20, 23, 24, 25, 26, 27, 29, 30, 34 nature page 55 nature view pages 1, 2, 3, 4, 5, 6, 7, 8, 9, 10, 11, 92 oven pages 38, 39, 40, 41, 42, 43

P-Q-R

pad pages 9, 17, 22, 34, 35, 73, 92, 93 partition pages 5, 91, 96 **pod** pages 11, 31, 70 paint page 48 plant page 55 playthings page 27 potty page 92 puppet pages 33, 37 quiet space pages 3, 6, 8, 17, 27, 33, 34, 35, 65 ramp pages 23, 28, 31, 46 read pages 35, 64 reading pages 3, 8, 9, 11, 33, 64, 65 refrigerator pages 38, 39, 40, 41, 42 43 retreat pages 6, 9

rocking/rocker page 65 roll/rolling pages 47, 49, 80, 81, 86, 89 room divider page 72

rug block page

S-T-U


sand pages 18, 50 **sensory** pages 39, 51, 53 seat pages 3, 29, 33, 54, 63, 64, 65 seating pages 30, 54, 63, 68,73, 75,89 sheet pages 20, 94 shelf pages 10, 11, 13, 29, 36, 52, 55, 57, 70, 76, 73, 79, 82, 83, 89 **sink** pages 38, 39, 40, 41, 42, 43 slide page 28 sofa page 3 stairs pages 22, 28, 92 **STEM** pages 52, 53, 54, 55 stool pages 63, 68, 89 stove pages 38, 39, 40, 41, 42, 43 table pages 19, 26, 32, 50, 51, 68, 69 teacher pages 8, 12, 84, 87, 88 tent page 26 toys pages 29, 45, 54, 71, 72, 81, 85 tray pages 27, 30, 54, 55, 73, 77, 78, 81, 84, 87, 93 tree pages 5, 8, 27, 30, 37 tube pages 55, 93

V-W-X

wall hanging pages 22. 24. 25. 60, 85 87 **wardrobe** pages 29, 89 **washer** pages 42, 43 **water** pages 18, 55 **wheel** page 51 **woodscapes** page 31 **write and wipe** pages 36, 52, 54, 59, 62, 86, 87







Nature View Collection



PRODUCTS

2021

Floor and Tabletop Dividers/Partitions

WB0514 Tabletop Acrylic Partition 18W, page 91 WB0531 Tabletop Acrylic Partition 23W, page 91 WB0532 Tabletop Acrylic Partition 46W, page 91 WB0533 Floor Standing Acrylic Partition 48W, page 91 WB0534 Floor Standing Acrylic Partition 25W, page 91 WB0537 Nature View Floor Standing Partition 25W, page 5 WB0538 Nature View Floor Standing Partition 48W, page 5



WB0738 Nature View Radiant LED Light Table, page 5

Nature View Curve In Cabinet 24H, page 2
Nature View Curve Out Cabinet 24H, page 2
Nature View Play House Cube, page 6 and front cover WB0517
Nature View Playhouse Cube And Mat Set, page 9 Nature View Curved
Nature View Reading Retreat, page 9 Divider Panel, page 10
Nature View Toddler Reading Retreat, page 9
Nature View Curve Out Sofa, page 3
Nature View Straight Sofa, page 3
Nature View Curve In Sofa, page 3
Nature View Play Greenhouse, page 3
Nature View Toddler Reading Retreat Set, page 9
Nature View Reading Retreat And Mat Set, page 9
Green Floor Mat for WB0442 Nature View Play House Cube, page 9
Green Floor Mat for WB0504 Nature View Toddler Play Reading Retreat, page 9

Sensory Play WB0384 Sensory Play Kitchen, page 39

Whitney White Wall Collection

WB0662 Whitney White Workstation Cabinet, page 12 WB0664 Whitney White Cubby Organizer Cabinet, page 12









WB0511 Nature View Play Greenhouse –page 3

NEW Dividers with design! pages 4, 5 and 91





93 Railroad Street • Keene, NH 03431

800-225-5381 • Fax 603-357-1559



whitneybros.com



