



## - COLLECTIONS -

NATURE VIEW

WHITNEY PLUS

WHITNEY WHITE WALL

HARMONY

# - MAIN CATALOG -

CRISS & CRANGERS 29

MIRRORS 33

PLAY

ART 57

STEM & BENSORY 59

> 65 READING

CHAIRS & SEATING

TABLES & DESKS

CUBBIES & LOCKERS 83

STORAGE CABINETS 89

100 TEACHER FURNITURE

DIVIDERS & ACCESSORIES (107

Look for the mobile loon



From the cover-

WB0731 Superbright LED Creative Cube -page 53 Since 1904, Whitney Brothers® furniture has delighted and inspired our littlest learners to explore, discover, play and learn.

Combine your individual design flair with our award winning products to create inspired Early Learning environments that are a vision of excellence and a testament to quality.







HI HE















# Nature View COLLECTION

# **WB**0856

# **Nature View Writing Center**

Award winning design! The alluring forest scene on the clear acrylic back panel lends a striking design accent that provides social distancing without obstructing visibility of children. Coordinates with our exclusive Nature View Collection.

42.5"W x 26"D x 40H. Weighs 64 lbs.



# Nature View Season Chairs

The captivating designs evoke the seasons and bring nature indoors! Coordinate with other furniture pieces in our Nature View Collection to create a seasonally themed activity area, reading space or entire room environment.



"Look deep into nature and you will understand everything better." -Albert Einstein



# **WB**0936



serene brook for a peaceful read. Isn't that the whole point? Coordinates with our exclusive Nature View Collection.

36"W x 13.25"D x 28"H. Weighs 39 lbs.




# NEW

# WB0852

# **Nature View Five Section Coat Locker**

The captivating mountain scene inside the locker conveys a peaceful, calming welcome to children at the start of each day in the classroom.

Five roomy sections accommodate 10 students.





A comforting personal space for children to read, color, create or focus without distraction or compromising visibility for adult supervision. Combine several together to create an S-shape, semi-circle, horseshoe or other configuration for an aesthetically pleasing and flexible classroom space that integrates with all other pieces in our Nature View Collection.

41"W x 28"D x 36.25"H. Weighs 48 lbs. PARTIAL ASSEMBLY REQUIRED

# **Nature View Serenity Cabinet 36H**

The beautiful forest scene printed on the clear acrylic back panel coordinates with all other pieces in our exclusive Nature View Collection and creates an engaging Early Learning environment.

48"W x 11.75"D x 36"H. Weighs 68 lbs.



# **Nature View Serenity Table**

An inviting activity space for children that coordinates with all other items in our award-winning Nature View Collection to create unlimited layout possibilities and an aesthetically pleasing and flexible classroom.

43.25"W x 29"D x 36.25"H. Weighs 59 lbs. PARTIAL ASSEMBLY REQUIRED



# **WB**0609 **Nature View Curved Divider Panel 36H**

The graceful curved design and stunning woodland scene on the clear acrylic panel softens and defines any room environment.

41"W x 10.5"D x 36.25"H. Weighs 33 lbs.

# **WB**0643 **Nature View Divider Panel 36H**

Includes connector hinges to connect to other pieces in the Nature View Collection [each sold separately].

43.25"W x 3"D x 36.25"H. Weighs 30 lbs.



# "Children acquire knowledge through experience in the environment."

-Maria Montessori, founder of the Montessori Method.

# WB0551 Nature View Tree Book Shelf

Realism that spurs literacy! Children are drawn in to select a book, sit, and read under the beautiful tree book shelf. The shelves are reversible; one surface is smooth and the opposite surface includes a slotted groove that keeps books upright.

37.25"W x 37.25"D x 54.50"H. Weighs 36 lbs.



Combine two or more to create a classroom 'forest' [each sold separately].





A stylish alternative to plastic wobble stools! Active sitting helps young learners improve mental focus while the dynamic body movement promotes core strength, improved posture, increased circulation and overall back health. Our pod rocker combines the benefits of wobble seating in the warmth of wood and an engaging design.

17"W x 15.25"D x 12"H. Weighs 11 lbs. **READY TO ASSEMBLE**.

# WB0541

# **Nature View Pond Table 20H**

Pique their curiosity and inspire learning! Children are irresistibly drawn to explore the lifelike pond image on the table surface that teems with a delightful medley of fish, salamanders, frogs, dragon flies, lily pads and flowers. You'll love how the table coordinates with all other pieces in our award-winning Nature View Collection to create a complete biophilia-inspired Early Learning landscape. Leg levelers included.

ups 35"W x 35"D x 20"H. Weighs 48 lbs. READY TO ASSEMBLE







## WB2452

**Nature View Play House Cube And Mat Set** 

# An inviting retreat for children!

Two clear acrylic side panels feature a printed image of wildflowers that beckon children inside for a peaceful break and provide visibility for adult supervision. Large tunnel openings on each end provide easy access. Satisfies every state requirement for quiet space in Early Learning classrooms.

30.25"W x 29.5"D x 29.5"H. Weighs 43 lbs. **READY TO ASSEMBLE** 

# also sold separately

# WB0442

# **Nature View Play House Cube**

Fitted green floor mat not included.

30.25"W x 29.5"D x 29.5"H. Weighs 38 lbs. **READY TO ASSEMBLE** 

WB0221 Green Floor Mat, page 14

Fitted green floor mat for:

WB0442 Nature View Play House Cube and WB0452 Nature Reading Retreat, page 36-37

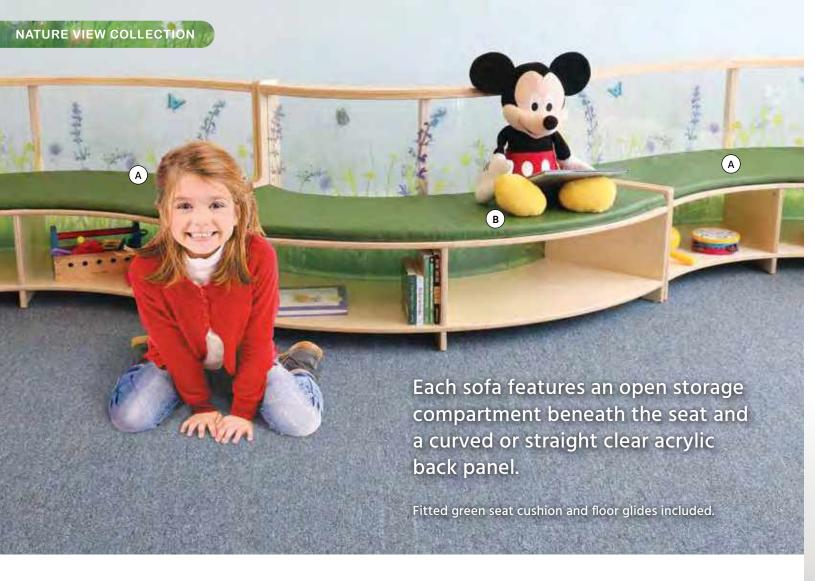
## WB0511

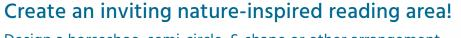
# **Nature View Play Greenhouse**

A perfect space for STEM, dramatic play, small group reading or other defined activities. Features wide door openings, an open pergola style roof and clear acrylic panels that dampen noise, accommodate social distancing and provide visibility for adult supervision.

60"W x 60"D x 60"H. Weighs 136 lbs. **READY TO ASSEMBLE** 







Design a horseshoe, semi-circle, S-shape or other arrangement, then change it for a different activity!



WB0506
Nature View Curve Out Sofa

56.75"W x 17"D x 24.25"H. Weighs 58 lbs.



WB0507

**Nature View Straight Sofa** 

36"W x 17"D x 24.25"H. Weighs 40 lbs.

B WB0508 Nature View Curve In Sofa

54"W x 17"D x 24.25"H. Weighs 51 lbs.





# Create a beautiful learning landscape that children will love!

These gracefully curved cabinets enable your room layout to navigate corners, columns or other obstacles, or simply to add a design variation for visual interest. Each cabinet features an inviting wildflower scene printed on a clear acrylic back panel that brightens any room environment.

# A WB0437 Nature View Curve In Cabinet 24H

41"W x 11.75"D x 24.25"H. Weighs 39 lbs.

B WB0438
Nature View
Curve Out Cabinet 24H

41"W x 11.75"D x 24.25"H. Weighs 40 lbs.



Winner of the 2020 Teachers' Choice™ Award for Preschool!

A WB2190

NATURE VIEW COLLECTION

# **Nature Reading Haven and Floor Mat Set**

The clear acrylic curved roof with realistic image of a spreading tree canopy invites children inside for a peaceful break. Cozy interior includes a fitted green floor pad, two built-in book shelves, two portal windows and tunnel openings on each end that provide visibility of children inside. Satisfies every state requirement for quiet space in Early Learning classrooms and coordinates with our acclaimed Nature View Collection.

39.5"W x 39"D x 38"H. Weighs 97 lbs. **READY TO ASSEMBLE** 





# WBU869

# **Large Cube Caddy**

Simplicity is genius with this easy-to-assemble caddy that gives secure, custom-fitted mobility to our Nature Reading Haven [sold separately].

41"W x 40.5"D x 6.25"H. Weighs 37 lbs. **READY TO ASSEMBLE** 



Other Cube Caddy sizes -page 35

# also sold separately

# **WB0109 Nature Reading Haven**

Fitted floor mat not included.

39.5"W x 39"D x 38"H. Weighs 85 lbs. **READY TO ASSEMBLE** 

# 140-340 Green Floor Mat

Fitted green floor mat for WB0109 Nature Reading Haven.

(ips 37.75"W x 37.75"D x 1.5"H. Weighs 12 lbs.

# B WB2432

# **Nature View Reading Retreat Set**

Preschooler-size reading retreat! Includes fitted green floor mat and three larger tunnel openings.

(B)

28.75"W x 29.75"D x 28.75"H. Weighs 43 lbs. **READY TO ASSEMBLE** 

# also sold separately

# **WB0452 Nature View Reading Retreat**

Floor mat not included.

ups 28.75"W x 29.75"D x 28.75"H. Weighs 38 lbs. **READY TO ASSEMBLE** 

# **WB0221 Green Floor Mat**

ups 28.5"W x 27"D x 1"H. Weighs 5 lbs.

# © WB2125

# **Nature View Toddler Reading Retreat Set**

Toddler-size nature retreat! Includes fitted green floor mat and three large tunnel openings.

(ips) 24"W x 23"D x 23.5"H. Weighs 31 lbs.

(c)

READY TO ASSEMBLE

# also sold separately

## **WB**0504 Nature View Toddler Reading Retreat

Floor mat not included.

ups 24"W x 23"D x 23.5"H. Weighs 27 lbs. READY TO ASSEMBLE

## **WB0222 Green Floor Mat**

ups 21.25"W x 22.75"D x 1"H. Weighs 4 lbs.

NATURE VIEW COLLECTION

(Ips) 41"W x 10.5"D x 24.25"H. Weighs 22 lbs.

(B) WB0260

**Nature View Divider Panel 36W** 

(ips) 36"W x 1.5"D x 24.25"H. Weighs 15 lbs.

(c) WB0259

**Nature View Divider Panel** 24W

(Ips) 24"W x 1.5"D x 24.25"H. Weighs 12 lbs.

D WB0263

**Nature View Room Divider Archway** 

(ips) 36"W x 2.75"D x 66.5"H. Weighs 20 lbs.

READY TO ASSEMBLE

(E) WB0249

Nature View Acrylic Back Cabinet 36H

48"W x 11.75"D x 36"H. Weighs 68 lbs.

(F) WB0247

**Nature View Acrylic Back** Cabinet 24H

48"W x 11.75"D x 24.25"H. Weighs 51 lbs.

**G** WB0248

**Nature View Acrylic Back** Cabinet 30H

48"W x 11.75"D x 30"H. Weighs 55 lbs.

WB0274

**Nature View Component** Connector

Connects all pieces in the Nature View Room Divider collection.

4.5"W x 0.75"D x 22"H. Weighs 8 lbs.

WB0261 Nature View Divider Gate

Stable, secure and ADA-compliant.

60"W x 14.5"D x 27"H.

Weighs 40 lbs.

PARTIAL ASSEMBLY REQUIRED

(J) WB0258

Nature View Divider Panel (H) **Adjustable Extension** 

Extends the Nature View Divider Panels to fit your space needs.

(Ips) 13.5"W x 3"D x 25"H. Weighs 13 lbs.



В







# WHITNEY + INGENUITY = AWARD-WINNING DESIGN

Whitney Plus is our award-winning premium brand of children's furniture that features custom designer styling with exceptional strength and durability using superior components, industry leading specifications and rigorous attention to detail. The collection embodies flowing designs and a custom palette of contemporary colors that together form a striking visual harmony.

# Whitney Plus





F CH0284 Whitney Plus Green Tray Storage Cabinet, pg. 20

G CH0287 Whitney Plus Coat Locker, pg. 20

> See pages 20-23 for complete product descriptions.

"The most effective kind of education is that a child should play amongst lovely things." —Plato







# CH0284

# Whitney Plus Green Tray **Storage Cabinet**

Attractive three column mobile cabinet features thicker construction, generous proportions and versatile tray storage options. The left and right columns each include three Gratnell medium green trays mounted on drawer glides and the center column includes six Gratnell clear shallow trays on drawer glides. Mounted on heavy duty locking casters.

41"W x 18"D x 30"H. Weighs 95 lbs.

# **ACCESSORIES**

# 101-291 Gratnell Plastic Tray Lime Green

Replacement green Gratnell medium tray for CH0284 Whitney Plus Green Tray Storage Cabinet [sold separately].

(µs) 12.25"W x 17"D x 6"H.Weighs 2 lbs.



# **Whitney Plus Coat Locker**

The compact footprint and generous depth accommodates eight students in eight separate storage sections without any compromise in features. Each compartment includes two double prong hooks to hang items and an interior and exterior back panel stained in vibrant green to coordinate with all other Whitney Plus furniture items. Beneath each section is a separate compartment and shallow Gratnell tray [included] in matching green color. Wall brackets for safety and floor glides included.

54"W x 18"D x 48"H. Weighs 161 lbs.

# **ACCESSORIES**

# 101-286 Gratnell Plastic Tray **Lime Green**

Replacement green Gratnell shallow tray as shown for CH0287 Whitney Plus Coat Locker [sold separately].

ups 12.25"W x 17"D x 3"H. Weighs 2 lbs.

(ips) 47"W x 23.5"D x 24"H. Weighs 69 lbs. PARTIAL ASSEMBLY REQUIRED

**Radiant LED Light Table** 

Not all light tables are created equal!

The unique side light panel and sleek

curved design integrates seamlessly

elongated shape provide more access

and easier access to the table surface.

**WB0737 Whitney Plus** 



# CH0281 **Whitney Plus Porthole Play House Cube**

A play space with personality! The colorful acrylic portals suggest a playful whimsy and the spacious interior is ideal for quiet reading, resting or writing on the dry erase marker board and tray mounted on the interior back wall. Plenty of visibility for adult supervision. Satisfies every state requirement for a quiet space in Early Learning environments.

40"W x 40"D x 38.75"H. Weighs 125 lbs. READY TO ASSEMBLE

# **ACCESSORIES**

## 140-340 Fitted Floor Mat

for CH0281 Whitney Plus Porthole Play House Cube

ups 37.75"W x 37.75"D x 1.50"H. Weighs 12 lbs.





# Whitney Plus Porthole Desk

Our uniquely styled desk has a 20"H high-pressure laminate [HPL] writing surface and plenty of storage for papers, books and materials. Colorful acrylic porthole inserts add an interesting design element and enable front to back supervision of children.

42.5"W x 26"D x 40"H. Weighs 87 lbs. **PARTIAL ASSEMBLY REQUIRED** 



# **Whitney Plus Cabinet**

These beautiful cabinets are crafted in ¾-inch birch plywood and ¼-inch plywood back panels stained the same color on both sides to coordinate with tables and chairs and make a striking design statement.







# CH1324N **Whitney Plus Locking Storage Cabinet**

Extra sturdy, stylish and secure storage! Features 3/4-inch plywood construction with two adjustable shelves and one fixed shelf for configurable storage space that adapts to your changing needs. Two exterior mounted locking doors include satin chrome handles and strong European soft-close hinges that won't slam or pinch little fingers.

36"W x 15"D x 30"H. Weighs 75 lbs.

# CH4049 **Whitney Plus** Two Tub Sand and Water Table

Double the playtime fun! Holds two 12-gallon tubs molded from industrial grade polymers that meet all FDA stan-

dards. Removable tops can be stored underneath and the tubs are elevated for easy content removal. Constructed in 1-inch birch plywood and mounted on heavy duty locking casters.

43.5"W x 30"D x 24.5"H. Weighs 106 lbs.





# CH0500

# **Whitney Plus Art Paper Center**

Attractive supply cabinet features 10 open shelves for paper storage and two fixed shelves for larger item or supplies storage behind the two piano-hinged doors that won't pinch little fingers. Constructed in 3/4-inch birch plywood with no visible screws or joinery for a fine finished furniture look.

48"W x 15"D x 30"H. Weighs 103 lbs.







# Chairs



**CR2510S** 





**Electric Lime** 

CR2510G



Natural

**CR2510N** 

Whitney Plus 10H Chair

ups 13.75"W x 16.25"D x 21.5"H. Weighs 12 lbs.

Whitney Plus 12H Chair 13.75"W x 17"D x 23.5"H. Weighs 13 lbs.

**CR2512S** 

CR25120

CR2510O

CR2512G

**CR2512N** 

# **Whitney Plus 14H Chair**

13.75"W x 17"D x 25.5"H. Weighs 14 lbs.

CR2514S

CR25140

CR2514G

**CR2514N** 

# **Tables**

**Whitney Plus** 

**Whitney Plus** 

20H Table

ups

18H Table



# **Round Table**

WX3518M 35"W x 35"D x 18"H. Weighs 45 lbs.

WX3520M

35"W x 35"D x 20"H. Weighs 47 lbs.

**Whitney Plus** 22H Table

WX3522M 35"W x 35"D x 22"H. Weighs 48 lbs.

**Square Table** 


WS3518M 35"W x 35"D x 18"H. Weighs 51 lbs.

WS3520M

35"W x 35"D x 20"H. Weighs 53 lbs.

WS3522M

35"W x 35"D x 22"H. Weighs 54 lbs.



# **Rectangle Table** WR304718M

47"W x 30"D x 18"H. Weighs 53 lbs.

# WR304720M

47"W x 30"D x 20"H. Weighs 53 lbs.

## WR304722M

47"W x 30"D x 22"H. Weighs 54 lbs.

ALL TABLES ARE READY TO ASSEMBLE



# each also sold separately



**Lockable Wall Cabinet Storage Cabinet** 

□ 50"W x 15.75"D x 38.5"H. Weighs 148 lbs.



**WB**0676

**Five Section Coat Locker** 

□ 50"W x 15"D x 38.5"H. Weighs 130 lbs.



WB0660 **Cubby and Shelf Cabinet** 

Whitney White Kickboard Base

50"W x 15"D x 38.5"H. Weighs 116 lbs.

50"W x 14.5"D x 3.5"H. Weighs 12 lbs. READY TO ASSEMBLE



12 Cubby Backpack

□ 50"W x 15"D x 38.5"H. Weighs 130 lbs.



**WB0662** Whitney White

**Workstation Cabinet** 

□ 50"W x 15.75"D x 38.5"H. Weighs 147 lbs.



Whitney White **Cubby Organizer Cabinet** 

50"W x 15"D x 38.5"H. Weighs 193 lbs.



Tall and Wide Wall Cabinet

□ 50"W x 15.75"D x 77.25"H. Weighs 274 lbs.





Whitney White Wall Storage System

Includes WB0658, WB0659, WB0660, WB0661, WB0665,

# Calming celadon green and white melamine adds a pleasing design accent to the nursery.



# (A) WB0638 Harmony Wall Mount Diaper Supply Cabinet

Flexible divided storage for diapering supplies. Mounting hardware not included.

42.5"W x 9.75"D x 24" H. Weighs 57 lbs.

# B WB0721G Harmony EZ Clean Infant Changing Cabinet

Features a 7-1/2"H changing well for infant safety with a heavy duty tub that withstands rigorous cleaning and santizing. Includes a washable changing pad, safety strap, one paper roll, an easy-tear cutter bar, and floor glides.

42.5"W x 20.75"D x 38.75"H. Weighs 122 lbs.

# C WB0627 Harmony Wall Mount Diaper Bag Organizer

Store diaper tote bags securely off the floor.
Slotted vinyl nameplates [included] provide easy identification. Mounting hardware not included.

43"W x 14.5"D x 34"H. Weighs 109 lbs.

# D WB0626 Harmony Toddler Shelf 24H

Store items within easy reach of our littlest learners. Floor glides included.

48"W x 12.25"D x 24.25"H. Weighs 75 lbs.



# American-made

# Clear View Adjustable **Bottom Crib**

Babies can be seen from any

40"W x 27"D x 37"H. Weighs 48 lbs.





# Adjustable Bottom Crib



Fully CPSIA compliant with adjustable bottom, acrylic mirror headboard and clear acrylic footboard. Includes 3-inch vinyl covered foam mattress and four locking casters.

40"W x 27"D x 37"H. Weighs 49 lbs. READY TO ASSEMBLE



## 112-766 Crib Mattress

Quilted vinyl-covered foam mattress, fully CPSIA compliant. Fits WB9503, WB9504 cribs.

38.25"W x 24.25"D x 3"H. Weighs 3 lbs.

# Full Evacuation Brace

Welded steel frame with 4-inch locking casters attaches directly to the entire crib frame underside for superior strength, support and safety.

(In the second of the second o

# solid maple!

# **WB9503**

angle through two distortionfree clear acrylic panels in each end of the crib. Constructed in solid maple and includes 3-inch thick vinyl covered mattress and four locking casters. CPSIA compliant.

**READY TO ASSEMBLE** 

# **WB9506 Tranquility Infant Crib**

A cozy slumber in the clouds! Your infant will drift off to sleep amid tranquil clouds while you enjoy peace of mind seeing your child is safe and sound inside the crib. Features a safe, shatterproof acrylic mirror in the interior headboard and a charming clouds scene printed on the clear acrylic foot panel that provides important visibility of the child inside. Includes a 3-inch thick mattress and a platform that adjusts to three different heights. Mounted on four locking casters. Constructed in sturdy solid maple and fully compliant with all

Cribs & Changers





## WB0634

EZ Access Changing Cabinet

# Economical, mobile and loaded with features!

The top includes a 7"H changing well, contoured pad, safety strap and storage compartment. Underneath is one large open compartment on the left and two adjustable shelves on the right. Mounted on four heavy-duty 4-inch locking casters.

31.5"W x 23.5"D x 41"H. Weighs 96 lbs. **READY TO ASSEMBLE** 

# **ACCESSORIES**

112-745 Replacement Contoured Changing Pad

ups 30"W x 16"D x 4"H. Weighs 5 lbs.

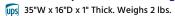
## **WB0688**

# EZ Clean Birch Changing Cabinet With Trays

The heavy duty tub insert cleans up and sanitizes easily after use and there's plenty of storage behind the sliding lockable doors, including six trays. Includes washable pad, safety strap and one paper roll.

# **ACCESSORIES**

## 112-880 Replacement Changing Pad



# **110-455 Replacement Paper** Case of 12 rolls.

Each roll is 14"W x 225' long. Weighs 19 lbs.





# **WB4646**

# Hang On The Wall Diaper Storage

# Maximize available space!

This storage cabinet includes a handy towel rod, attaches easily to the wall and holds dozens of diapers with plenty of room for all necessary changing supplies.

36"W x 10"D x 24.75"H. Weighs 35 lbs.



## WB0648

# **EZ Step Up Toddler Changing Cabinet**

Use your foot to pull out the ingenious stairway, then walk the child by the hand up to the changing table top. Behind the sliding doors is storage for supplies. Includes washable pad, safety strap, paper dispenser with tear-off bar and one paper roll.

43.5"W x 24.75"D x 37.5"H. Weighs 150 lbs.

# **ACCESSORIES**

112-720 Replacement Changing Pad

42"W x 23.25"D x 1"H. Weighs 3 lbs.

# 110-455 Replacement Paper Case of 12 rolls.

14"W x 225' long. Weighs 19 lbs.

## Horizontal



# WB0338 Vertical Or Horizontal Mirror With Stand

This acrylic mirror is mounted in a rigid hardwood frame. The feet can be attached so that the mirror can stand vertically, too.

49"W x 11.5"D x 13.25"H. Weighs 11 lbs.

PARTIAL ASSEMBLY REQUIRED



# **WB6128**

# Wall Mirror With Pull Up Bar

Toddlers love to watch while they pull themselves up. Five different shapes of acrylic mirrors. Mounts on the wall with screws [not provided].

47.25"W x 3.5"D x 29.5"H. Weighs 31 lbs. PARTIAL ASSEMBLY REQUIRED

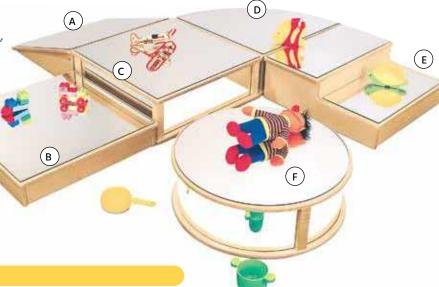
# **Floor Mirrors**

Our shaped acrylic floor mirrors encourage a first mover's mobility, coordination and confidence through exploration and play.

# WB0220 Infant Floor Mirror Set

Includes one of all six floor mirror shapes.

Dimensions vary with configuration. Weighs 110 lbs.



# also sold separately

- (A) WB0176 Ramp Infant Floor Mirror (ups) 21.75"W x 21"D x 7.25"H. Weighs 16 lbs.
- (B) WB0206 Low Square Infant Floor Mirror (ups) 21.75"W x 21.75"D x 3.75"H. Weighs 15 lbs.
- C WB0167 Square Infant Floor Mirror 

  [ps] 21.75"W x 21.75"D x 7.25"H. Weighs 22 lbs.

- D WB0169 Quarter Round Infant Floor Mirror (ups) 21.75"W x 21.75"D x 7.25"H. Weighs 18 lbs.
- WB0207 Step Infant Floor Mirror

  Ups 21.75"W x 21.75"D x 7.25"H. Weighs 21 lbs.
- (F) WB0159 Round Infant Floor Mirror (Ips) 21.75"W x 21.75"D x 7.25"H. Weighs 18 lbs.

# Mirrors



# WB0957

# I-See-Me Toddler Mirror Cabinet

Handy storage plus a view of you. Includes a safe, shatterproof acrylic mirror on the front, two spacious mirrored storage compartments on the back, and a 3-inch deep tray on top to keep playthings within easy reach.

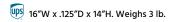
31"W x 14.75"D x 18"H. Weighs 33 lbs.






# **Mood Mirrors**

Help children identify, understand and express how they feel. Safe shatterproof acrylic mirrors can be hand held or wall mounted [hardware included].





WB0035 **Happy Face** Mirror



WB0037 How Do I Feel **Today? Mirror** 



## **WB3567**

# **Mood Mirrors 3-Pack Mood Mirrors 5-Pack**

Happy, sad and blank mirrors.

Weighs 9 lbs.



Weighs 15 lbs.



**WB0036** 

**Sad Face Mirror** 

**WB0038 Surprise And Wonder Mirror** 



**WB0039 Angry Face** Mirror

# **Shape Mirrors**

Constructed in safe, shatterproof acrylic. Select the shape that best suits your classroom environment. Mounting hardware included.



WB6625 **Square Mirror** 

23.5"W x .125"D x 23.5"H. Weighs 6 lbs.



**WB6648 Rectangle Mirror** 

47.5"W x .125"D x 23.5"H. Weighs 13 lbs.



**Cube Caddies!** 

Simplicity is genius! These easy-to-assemble caddies with locking casters give secure, custom-fitted mobility to Whitney Brothers® cubes [each sold separately].

A

**WB**0867

Weighs 18 lbs.

**READY TO ASSEMBLE** 

**Small Cube Caddy** 

24.75"W x 25.75"D x 6.25"H.





# **WB**0868 **Medium Cube Caddy**

30.5"W x 31.5"D x 6.25"H. Weighs 23 lbs. READY TO ASSEMBLE

B

**WB**0869

(c)

(A)

# **Large Cube Caddy** 41"W x 40.5"D x 6.25"H.

Weighs 37 lbs. **READY TO ASSEMBLE** 





(See also ) WB1861 Toddler Kaleidoscope Play House Cube—page 37

# The Original A WB0217 Toddler Play House Cube

Look how our family has grown!

**WB0867 Small Cube Caddy** 

**WB**0868 **Medium Cube Caddy** 



**Toddler Play House Cube** With Floor Mat Set

23.5"W x 24.75"D x 23.5"H. Weighs 34 lbs. READY TO ASSEMBLE

(B) WB2120

# Play House Cube With Floor Mat Set

The very first Play House Cube in the market and still the industry standard for quality.

29"W x 30.5"D x 29"H. Weighs 48 lbs. **READY TO ASSEMBLE** 

# **Acrylic Top**

(c) WB2692

**Toddler Acrylic Top Play House Cube** With Floor Mat Set

23"W x 24.25"D x 23"H. Weighs 36 lbs. READY TO ASSEMBLE

WB2122

# **Acrylic Top Play House Cube** With Floor Mat Set

Just like looking up at the sky! A peaceful, calming space that transports children outdoors.

ups 29"W x 30"D x 29"H. Weighs 46 lbs. READY TO ASSEMBLE

# Kaleidoscope

(E) WB1846

# **Kaleidoscope Play House Cube**

Look at all the images of me! Four interior acrylic mirrors create a kaleidoscope of images and perspectives that invite children to crawl inside and explore.

29"W x 30.5"D x 30"H. Weighs 73 lbs. READY TO ASSEMBLE

(F) WB1861

# **Toddler Kaleidoscope Play House Cube**

(IPS) 24.75"W x 23.5"D x 24"H. Weighs 65 lbs. READY TO ASSEMBLE



23.5"W x 24.75"D x 23.5"H. Weighs 30 lbs. READY TO ASSEMBLE

## WB0216

# **Blue Floor Mat**

21.25"W x 22.75"D x 1"H. Weighs 4 lbs.

# 29"W x 30.5"D x 29"H.

Weighs 43 lbs. READY TO ASSEMBLE

## WB0211

# **Blue Floor Mat**

ups 28.5"W x 27"D x 1"H. Weighs 5 lbs.

**Play House Cube** 

Attaches by six Velcro™ dots to the inside wall.

23.5"W x 0.125"D x 23.5"H. Weighs 6 lbs.

ups 29"W x 30"D x 29"H. Weighs 41 lbs. READY TO ASSEMBLE

## WB0211

## **Blue Floor Mat**

ups 28.75"W 27.5"D x 1"H. Weighs 5 lbs.

# **Play House Cube**

ups 23"W x 24.25"D x 23"H. Weighs 22 lbs. READY TO ASSEMBLE

# WB0216

**Blue Floor Mat** 

(IPS) 21.25"W x 22. 75"D x 1"H. Weighs 4 lbs.



# **WB9960 Play Table With Mirror Top**

A great work and play space for first walkers and toddlers. The shatterproof acrylic mirror top aids in the development of hand eye coordination and also provides the little ones a peek at themselves while at play. Three handy bins give you plenty of extra storage underneath.

40.5"W x 18"D x 16.5"H. Weighs 39 lbs.



# **Toddler Discovery Crawl Through Cabinet**

Encourages early mobility and exploration! Babies and young toddlers crawl through the two large openings to explore their reflections in the acrylic mirrors mounted on each interior side wall [four total]. The cabinet surface height fosters a young child's confidence to go from crawling to standing, then take their first steps. Includes two clear plastic trays.

46"W x 14.75"D x 17"H. Weighs 48 lbs.






# **WB2114 Little Bug Step and Ramp**

First crawlers and little walkers will love the challenge of climbing the toddler-sized stairs then navigating their way down on the opposite side. (Ips 36.25"W x 16"D x 19.5"H. Weighs 30 lbs. READY TO ASSEMBLE

# **WB8115 Slide With Stairs and Tunnel**

Here's a really great way to help toddlers learn to climb steps and then enjoy the ride down. It has a fun crawl-through tunnel, smooth, rounded corners and a slick polyethylene slide. 59"W x 16.5"D x 28"H. Weighs 61 lbs. READY TO ASSEMBLE



# WB0885

# **Dress Up Mirror Wardrobe**

Features a full length shatterproof acrylic mirror for dress up play, a roomy compartment with four coat hooks and seating, and divided storage compartment below.

18"W x 18"D x 50.75"H. Weighs 53 lbs

# WB0880 Toddler Dress Up Center

Our stylish and sturdy dress up center will inspire toddlers to reenact the events in their daily lives in entertaining openended play. Features four safe hooks to hold costumes or props, a wide shelf or seat with ample storage compartment below, a safe acrylic mirror mounted on the side of the cabinet, and a wide sturdy base to prevent tipping.

15"W x 14.75"D x 36"H. Weighs 35 lbs. READY TO ASSEMBLE





# WB1058 Hexagon Mirror Discovery Center

Six times the fun! Features safe, shatterproof acrylic mirrors on both sides of each panel and a raised lip along the top perimeter to keep toys and manipulatives organized. A wonderful space for children to play in, explore or enjoy quiet reflection.

34"W x 29.75"D x 28.5"H. Weighs 62 lbs. **READY TO ASSEMBLE** 

# **WB1734**

# Mobile Dress Up Center With Trays and Mirror

The ultimate dress up center! Features double-sided design, a wide base for stability, seating platform, eight double-prong hooks [four on each side] to hang an assortment of garments, a full length acrylic mirror and open storage compartments on top, under the seating platform, and in four vertical fixed shelves [trays included].

48"W x 23.5"D x 49.25"H. Weighs 115 lbs. READY TO ASSEMBLE





# "If you can dream it, you can do it."

—Walt Disney

# WB0113

# **Dress Up Tree With Pegs**

Features solid maple construction, sturdy wide base and twelve strong pegs that make it easy to organize and retrieve dress up outfits.

18"W x 18"D x 48.5"H. Weighs 8 lbs. **READY TO ASSEMBLE** 

40



What will they build today?



(B) WB1606

# **Big, Wide Discovery Table**

A great play table for first walkers and toddlers. The handy lip along the perimeter prevents objects from falling, and the extra wide base provides stability as well as storage.

31"W x 31.5"D x 20"H. Weighs 44 lbs.
PARTIAL ASSEMBLY REQUIRED



C Unit Blocks Cart – page 46

Nature View

Divider Panel

1 Half Block

11 Ramp

# **UNIT BLOCKS**\* Building For Generations

**18 Small Buttress** 

1 2 4

20 30 40 80 160 9 13 16 32 64 7 Half Pillar 6 Pillar 4 6 8 16 32 6 8 16 32

12 Column 6 6 8 16 32 4 6 8 16 32

2 Block

16 Y Switch 17 Half Arch 1 2 4

22 Roman Arch

21 Large Buttress

23 Small Half Circle

24 Half Circular Curve 1 2 4

25 Double Switch Curve 1 2 4

26 Double Roof Board 2 4 8

**27** Double Triangle 2 2 4 8

28 Elliptical Curve 2 4 8

29 Large Solid Half Circle 1 4 8 -

3 Double Block	4 Quadruple Block	5 Roof Board		
6 12 24 48 96	2 5 6 12 24	4 8		
100				
8 Quarter Pillar 9 Diagonal		10 Triangle		

4 4 8 16 32 13 Large Column 14 Large Switch - 2 2 4 8 - 1 1 2 4

> 19 Circular Curve 20 Quarter Circle 2 2 4 8 2 2 2 4 8

6 6 8 16 32

1 2 4

15 Gothic Door

Description and						
	number of blocks	Introductory Sets		School Sets		
iı	ncluded in each set	WB0368	WB0369	WB0372	WB0371	WB0370
1	Half Block	9	13	16	32	64
2	Block	20	30	40	80	160
3	Double Block	6	12	24	48	96
4	Quadruple Block	2	5	6	12	24
5	Roof Board		2	4	8	16
6	Pillar	4	6	8	16	32
7	Half Pillar	4	6	8	16	32
8	Quarter Pillar	4	4	8	16	32
9	Diagonal	4	6	8	16	32
10	Triangle	6	6	8	16	32
11	Ramp	4	6	8	16	32
12	Column	6	6	8	16	32
13	Large Column		2	2	4	8
14	Large Switch		1	1	2	4
15	Gothic Door		1	1	2	4
16	Y Switch			1	2	4
17	Half Arch	1	1	1	2	4
18	Small Buttress	1	1	1	2	4
19	Circular Curve		2	2	4	8
20	Quarter Circle	2	2	2	4	8
21	Large Buttress		1	1	2	4
22	Roman Arch	1	1	1	2	4
23	Small Half Circle	1	1	1	2	4
24	Half Circular Curve			1	2	4
25	Double Switch Curve			1	2	4
26	Double Roof Board			2	4	8
27	Double Triangle		2	2	4	8
28	Elliptical Curve			2	4	8
29	Large Solid Half Circle		1	2	4	8
То	tal number of blocks per set	75	118	170	340	680
To	tal number of shapes per set	16	24	29	29	29

# **WB**0510

# **Small Block Cart**



This handy cabinet will provide plenty of storage space for a variety of block sets. Heavy duty locking casters let you easily move the cabinet from place to place. Blocks are sold separately.

25"W x 14"D x 25.25"H. Weighs 40 lbs.

This storage cart is shown with our **WB0368** 

Beginner Block Set, page 44

# WB0515 **Medium Block Cart**



This medium-sized cabinet is just the right size to hold plenty of blocks and has heavy duty locking casters for easy mobility. Blocks are sold separately.

38"W x 14"D x 25.25"H. Weighs 58 lbs.

This storage cart is shown with our **WB**0369

Intermediate Block Set, page 44

# WB0520 **Large Block Cart**



This is the "Papa Bear" of block storage cabinets. It holds enough blocks for a whole crew of builders and easily rolls around to the next job site. Blocks are sold separately.

48"W x 14"D x 25.25"H. Weighs 65 lbs.

This storage cart is shown with our WB0372

Quarter School Set, page 44











# WB1713 **Quiet Space Cubby**

A simple but clever private space for a child to read, play, draw, color or curl up. Satisfies every state requirement for a quiet space in Early Learning classroom environments. Stand it on end to create a puppet theater, play house or whatever a child imagines.

19"W x 28"D x 14.75"H. Weighs 30 lbs. READY TO ASSEMBLE



WB4374

**WB**0368

Farm Fresh

Vegetables



## WB0965

# **Deluxe Puppet Theater With Marker Board**

A colorful stage with curtains for an imaginative puppet show or show-and-tell. Dry erase marker boards on top and bottom announce the shows!

31.75"W x 12"D x 34.25"H. Weighs 20 lbs. READY TO ASSEMBLE



# WB0048 The Puppet Tree

A perfect place to keep puppets organized and visible on 32 branches. The sturdy wide base prevents tipping. Puppets not included.

18"W x 18"D x 49"H. Weighs 6 lbs. READY TO ASSEMBLE



**WB9265** 

**Imagination Station** 

market stand, TV screen or anything children can imagine. Features large write and wipe surfaces on the front that add another opportunity for kids to express their creativity.

48.75"W x 14.75"D x 57.5"H.

Weighs 83 lbs.

**READY TO ASSEMBLE** 

This large dramatic play piece can

become a store front, display area,

# Let's Play

# Kitchens

won't pinch fingers.

Just like home and

right-sized for toddlers!

Our **Let's Play** toddler collection brims with delightful character and features a fresh contemporary design, vibrant color and realistic details that will inspire hours of imaginative play. The stove knobs click when turned and the printed burners look real. The sink features a real chrome faucet, handles that move and a metal sink basin. The refrigerator door has satin chrome handles and is mounted on sturdy piano hinges that



WB2220 Let's Play Toddler Sink and Stove

31"W x 12.5"D x 23.5"H. Weighs 33 lbs.

# WB2275 Let's Play Toddler Kitchen Combo

Save space and money with this all-in-one configuration.

43"W x 13"D x 29.5"H. Weighs 62 lbs.





WB2225 Let's Play Toddler Stove

14.75"W x 12.5"D x 23.5"H. Weighs 22 lbs.



WB2235 Let's Play Toddler Sink

14.75"W x 12.5"D x 23.5"H. Weighs 22 lbs.



WB2245 Let's Play Toddler Refrigerator

ups 14.75"W x 13"D x 29.5"H. Weighs 33 lbs.



## WB0782

## **Toddler Kitchen Combo**

A favorite among the toddler chef set! A scaled down version of the preschool size but still full of features that will inspire a toddler's creative play. Features a built-in microwave, stove top, deep sink and knobs that click. The open shelves provide easy access for small hands and doors are removed to prevent little fingers from getting pinched.

(In the second of the second o



# WB0781

# **Toddler Sink and Stove**

Right-sized housekeeping fun for toddlers! Features a 20-inch height play surface, knobs that click, plastic faucet handles that turn and realistic details to inspire a toddler's imaginative play for hours.

(Ips 29"W x 12.5"D x 33"H. Weighs 43 lbs.



## **WB6475**

# **Contemporary Kitchen Combo**

Save space without sacrificing features! The integrated refrigerator, sink and stove pack maximum play value in a limited footprint.

48"W x 15.5"D x 35"H. Weighs 90 lbs.

# WB6470

# **Contemporary Sink and Stove**

The 24"H play surface and realistic details provide hours of inspired imaginative play for preschool-aged children.

ups 34.75"W x 15"D x 26.5"H. Weighs 49 lbs.





**PLAY** 

# WB0772 **Preschool Sink and Stove**

A fresh take on the hutch design with 23-inch height play surface, knobs that click and faucets that turn - just like at home!

34.75"W x 14.75"D x 39"H. Weighs 62 lbs.

# **ACCESSORIES**

101-334 Replacement Red Sink for WB0770, WB0772, WB0781 and WB0782.

(ips) 7.75"W x 11.25"D x 5"H. Weighs 3 lbs.

"Children's play is the stuff of most future inventions."

—Fred Rogers





# **WB0770 Preschool Kitchen Combo** A preschooler favorite!

Includes open microwave, refrigerator with ice maker, stove-top range, deep sink, and plenty of storage. Full length piano hinges and wider gaps on doors prevent little fingers from getting pinched.

48.5"W x 15"D x 38.75"H. Weighs 94 lbs.

A fresh design take on sensory exploration and creative play!

# WB0384 Mobile Sensory Play Kitchen



Includes four recessed stainless steel mixing bowls in the center of the play surface flanked by ample workspace. A rack extends over the table surface with three double-prong hooks to hold a funnel, pulley, hose, string, utensils or other items [not included] for interactive sensory exploration. Underneath are two open shelves with four plastic storage bins and lids for storage. Mounted on four heavy duty non-marking lockable casters.

> 42"W x 19.75"D x 40"H. Weighs 70 lbs. READY TO ASSEMBLE



# CONTEMPORARY Citchen Collection



# also sold separately



**WB6410** Contemporary Dishwasher and **Microwave Oven** 

19"W x 15"D x 34"H. Weighs 45 lbs.



**WB6420 Contemporary Stove** 



19"W x 15"D x 25.75"H. Weighs 33 lbs.



WB6430 **Contemporary Sink** 



19"W x 15"D x 25.75"H. Weighs 33 lbs.



**WB6440** Contemporary Refrigerator




19"W x 15"D x 35"H. Weighs 46 lbs.



**WB6450** Contemporary **Washer Dryer** 



19"W x 15"D x 35"H. Weighs 42 lbs.



# also sold separately



**WB6410N** Contemporary Microwave And Dishwasher -Natural



19"W x 15"D x 34"H. Weighs 45 lbs.



**WB6420N Contemporary Stove** - Natural



19"W x 15"D x 25.75"H. Weighs 33 lbs.



**WB6430N** Contemporary Sink - Natural

19"W x 15"D x 25.75"H. Weighs 33 lbs.



**WB6440N** Contemporary Refrigerator -Natural



95"W x 15"D x 35"H. Weighs 199 lbs.

19"W x 15"D x 35"H. Weighs 46 lbs.



WB6450N Contemporary Washer And **Dryer - Natural** 



19"W x 15"D x 35"H. Weighs 42 lbs.



# **Inspire** their next masterpiece!

# **WB1869** Mobile Art Center -**Four Station Set**

ups 49"W x 23.5"D x 52"H. Weighs 118 lbs.



Our mobile art center provides two children a unique platform to express their views of the world. Includes removable two-sided dry erase marker board easel with clips, adjustable height paint tray and mobile base cabinet with plenty of storage for supplies.

(Ips) 24.5"W x 23.5"D x 52"H. Weighs 59 lbs.

# also sold separately



# **WB1863 Toddler Adjustable Marker Board Easel**

Two dry erase marker board panels and clips on solid maple frame with adjustable three-height plastic tray. Folds flat for storage.

23.75"W x 21.75"D x 36"H. Weighs 17 lbs.



# **WB1865** Base Cabinet for 6 **Multi-Station Art Center**

Sturdy mobile base cabinet with plenty of storage for supplies.

ups 24.5"W x 23.5"D x 16.75"H. Weighs 42 lbs.



# **WB6800 Adjustable Double Easel**

Our popular easel features heavy duty hinges on sturdy hardwood legs, two clips on each side to hold paper firmly, and adjustable height for children ages three and up. Each side is dry erase marker board.

23.75"W x 28"D x 48"H. Weight. 19 lbs.

# **WB**0878

# **Mobile Art Drying Rack**

Art Protect their masterpieces on 20 total shelves, two that are fixed and 18 adjustable on shelf pins. And look at the price vs. other brands constructed in wood!

27.5"W x 19.5"D x 48"H. Weighs 77 lbs. READY TO ASSEMBLE





# WB1758 Deluxe Mobile Art Supply Cart

Organize art projects and materials in a snap!
There's plenty of thoughtfully designed storage compartments to organize your classroom art projects and materials, then roll the cart out of the way on heavy duty non-marking casters when not in use. Includes three clear plastic trays.

33"W x 24.25"D x 33"H. Weighs 108 lbs.



# WB0285R Rolling Art Cart

End classroom clutter!
Two sides have shelves
and compartments for supplies
and paper. Another side has a
deep bay for storing paper rolls.
Four heavy duty casters make it
very easy to maneuver.

29.75"W x 24.5"D x 33"H. Weighs 78 lbs. READY TO ASSEMBLE

# WB1862 Window Art Easel

Art is a window to the world and this easel provides a unique platform for two children to express their own views. The shatterproof

their own views. The shatterproof acrylic panel in solid maple frame is mounted to plywood side panels with floor glides for sure-footed stability.

26.5"W x 14.5"D x 49.5"H. Weighs 29 lbs. **READY TO ASSEMBLE** 

# NEW

From the cover Light Up Their World!





Comfy fitted green floor mat included.

29"W x 30"D x 30.5"H. Weighs 55 lbs.

READY TO ASSEMBLE





# also sold separately

# WB0731 Superbright LED Creative Cube

Two products in one provides a substantial savings in space! Every child will love the cozy, quiet interior of the cube that looks up through a brilliant sunlit forest canopy on the underside of the light table mounted on top.

Weighs 50 lbs.
READY TO ASSEMBLE





Top 15 best seller!

Use anywhere there's a flat surface and watch the fun begin!

24.5"W x 24.25"D x 6"H. Weighs 27 lbs.



Children are fascinated by how their sand designs look when illuminated from underneath. Fits atop our light tables or light box.

20.25"W x 20.25"D x 4"H. Weighs 7 lbs.







WB7724T WB7724S
Triangles Squares

# **Color Wheel Acrylic Shapes**

A fun way to learn shapes, colors and how colors combine to make other colors. Safe rounded edges.

Each: 5.5"W x 5.5"D x .125"H. Weighs 1 lb.

## WB7780

Variety Pack – All Three Shapes

Weighs 3 lbs.









# A real STEM activity desk for Early Learners!

# **WB1679 STEM Activity Desk and Mobile Seating Storage Bins Set**

The complete set includes WB1678 STEM Activity Desk and two WB1685 Mobile Seat and Storage Bins. See individual item descriptions below.

48.5"W x 19.5"D x 24"H. Weighs 132 lbs. READY TO ASSEMBLE

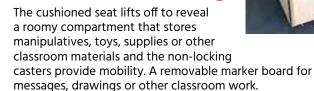
# also sold separately

# **WB1678 STEM Activity Desk**

Our innovative desk has two bays to accommodate two students, a three-shelf center console that includes two Gratnell trays, high quality non-ghosting marker board surface and a raised perimeter edge to keep manipulatives in place.



# WB1685 Mobile Seat and Storage Bin





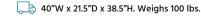
18.5"W x 14.75"D x 16.5"H. Weighs 24 lbs.

# Ideal for Makerspace, STEM or STEAM supplies!



# WB0152 **Preschool STEM Cart**

Ours includes three medium and three large Gratnell trays with three fitted lids. We even include an accessory package with 10 J-hooks, five plastic trays and five spring clips to organize tools and supplies on the pegboard backside. Mounted on four heavy-duty locking casters.









# WB1854 **Deluxe Toddler Sensory Table** Sensory play for toddlers!

Features sturdy construction and two surface mounted removable plastic trays with lids that hold sensory materials at just the right height

29.5"W x 18.5"D x 14"H. Weighs 24 lbs.



# **Bring Nature Inside!**



# WB2450 Nature Stand

Watch and learn as the plants grow! Our planting shelf provides an engaging way for children to learn about nature as they plant seeds, water the soil and follow the miracle of plant growth. Indoor use only. Includes 14 small potting trays and six tubes.

34"W x 12"D x 30"H. Weighs 26 lbs.

# **ACCESSORIES**

030-900 Plastic Potting Trays

(Ips) 4.25"W x 4.25"D x 3"H. Weighs 1 lb.

030-901 Plastic Potting Lids

ups 4.25"W x 4.25"D x .25"H. Weighs 1 lb.

030-910 Tall Plastic Tubes

(ips) 1" Diameter x 5.5"H. Weighs 1 lb.



-Albert Einstein

# WB1835 Mobile Garden Center


# Ideal for STEM in Early Learning!

Bring nature into the classroom and engage children in hands-on learning about the evolution of plant life. Includes 28 clear plastic planting containers. Mounted on four heavy duty non-marking lockable casters for mobility and easily fits through standard door openings.

Weighs 66 lbs.

READY TO ASSEMBLE







# NEW

WB0936

**Nature View Mobile Book Browser** 

-page 4



READING **READING** 





# **Infant-Toddler Book Display**

Put access to books at infant and toddler level. Premium quality construction and no-tip design. Two graduated height fixed shelves in front and a single vertical book pocket in back for taller books.

24"W x 10"D x 7.25"H. Weighs 14 lbs.



Front

# Store, display and transport a ton of books!



# **WB4132** Deluxe Mobile Book Library

Put books at eye level and within easy grasp in the front, back, top or bottom shelf options of this versatile cabinet. Mounted on four heavy-duty non-marking lockable casters.

(IPS) 36"W x 14.5"D x 49.75"H. Weighs 98 lbs.




# **WB2113**

# **Wall Mounted Book Shelf**

A popular economical book display unit that holds a load of books in a slim, wall-mounted profile that's accessible by children and adults.

31"W x 5.5"D x 56"H. Weighs 25 lbs. **READY TO ASSEMBLE** 





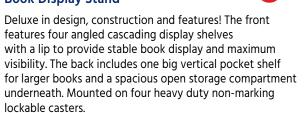
# **WB1788** Toddler Big Book Display

# Perfect for circle time!

The angled dry erase marker board and cleat holds an eraser, markers or book at just the right level for toddlers to follow along. In back, six removable dividers provide storage for really big books. Tapered design for stability and mounted on four heavy duty non-locking casters.

(In the second of the second o READY TO ASSEMBLE

# WB0136 **Deluxe Two Sided Mobile Book Display Stand**



(Ips) 36"W x 14.5"D x 28"H. Weighs 56 lbs.

## WB6255

# Big Book Display and Storage With Write and Wipe Back



Store oversized books in back and draw their favorite storybook pictures on the dry erase markerboard on the front. The easel lid holds an open book for display or reading at story time.

23.75"W x 14.75"D x 27.5"H. Weighs 38 lbs. **READY TO ASSEMBLE** 



Open storage in back for even the largest books.



#### Two Sided Mobile Book Display Stand

A sturdy, compact mobile book display solution! Both sides of this rugged cabinet feature four overlapping tiered shelves that are angled slightly backward and include a lip to provide stable book display and maximum visibility. The cabinet is fully assembled and mounted on four heavy duty non-marking lockable casters.

36"W x 22.5"D x 28"H. Weighs 69 lbs.

#### **WB1768 Magnetic Write and Wipe Mobile Cabinet**

The front is a high quality magnetic dry erase board with four fixed shelves and four plastic trays included. The back includes four spacious storage compartments for oversize items. Mounted on six heavy duty non-marking lockable casters.

50"W x 14.25"D x 35"H. Weighs 89 lbs.






#### WB1037

#### Two Sided Book Transportation Center



Our two-sided book cart doubles your book storage capacity, and the lockable heavy duty casters make transporting the cabinet a snap.

39.5"W x 19.25"D x 36.5"H. Weighs 64 lbs.



#### **WB1821** Mobile Library Book Cabinet

#### A better mobile library solution!

Both sides of this two-sided mobile cabinet feature three open divided sections over three large storage compartments that provide an integrated storage and display solution for books, magazines, materials or other library supplies. Attach two more cabinets together using screws [provided] for pre-drilled holes located discreetly in the cabinet interior end panels to create a mobile library storage row! Mounted on four heavy duty 2-inch casters. Includes six self-adhesive vinyl nameplates and index cards for labeling.

37.75"W x 21.75"D x 30.75"H. Weighs 83 lbs.





#### Throw a curve at layout challenges!



Utilize space around classroom corners and partitions with our straight and quarter-round mobile cabinets to form half-circles, U-shapes and other configurations.

#### (A) WB0651 **Curve-Out Mobile Storage Cabinet**



41"W x 11.75"D x 24"H. Weighs 43 lbs.

#### B WB0653

**Straight Back Mobile Storage Cabinet** 



47.25"W x 11.75"D x 24"H. Weighs 51 lbs.

#### (c) WB0655

**Curve-In Mobile Storage Cabinet** 



41"W x 11.75"D x 24"H. Weighs 41 lbs.

#### **WB4436**

#### New Wave Melamine Book Display

Four shelf, single-sided design is economical, easy to clean and puts books within easy reach.

37"W x 14.5"D x 30.5"H. Weighs 50 lbs. **READY TO ASSEMBLE** 



#### **WB0296**



#### **Eight Section Book Organizer**


When you need to store a lot of books by category, here's the answer. Eight deep bays can hold even your largest books and the lockable heavy duty casters enable easy movement from room to room. Eight self-adhesive plastic card holders are included.

48"W x 16"D x 29.5"H. Weighs 76 lbs.



"Intelligence plus character that is the goal of true education."

-Martin Luther King, Jr.



# A Whitney Brothers® original!

#### WB0240R The Alone Zone

#### A great place for a time out from a busy day!

Children are drawn into the private reading space that features book storage above and a built-in backcase on the backside. The side porthole windows are covered in safe, shatterproof yellow acrylic to allow light in and provide easy viewing for supervising adults. Satisfies every state requirement for a dedicated quiet space in Early Learning classrooms. Seat cushion included.





Book storage in back.





### "There is no friend as loyal as a book."

-Ernest Hemingway

#### WB0209 Two Sided Reading Pod

Each side is a cozy, comfortable private reading seat that features book storage overhead, a comfy seat cushion and side portal windows covered in safe, shatterproof yellow acrylic to allow light in and enable adult supervision.

23.5"W x 29.5"D x 48.25"H. Weighs 63 lbs. **READY TO ASSEMBLE** 

# Chairs & Seating

Nature View Chairs
3 designs
3 sizes\_page 3







Imported

**WB0178** 

#### CR2512N Whitney Plus 12H Chair

Crafted in 1-inch thick birch plywood with a flowing, contoured design and a custom palette of three contemporary color options to brighten any room environment.



13.75"W x 17"D x 23.5"H. Weighs 13 lbs.



A practical adjustable chair for home or school use! Constructed in 3/4-inch birch plywood featuring a seat that adjusts in two-inch increments to 12", 14" or 16" height.

16"W x 17.75"D x 27.5H. 11 lbs. **READY TO ASSEMBLE** 

#### **Bentwood Back Chair\*** Constructed in solid hardwood with a seat height of 11.5 inches. 13.25"W x 11.5"D x 19.25"H. Weighs 7 lbs.



#### WB1856 Toddler Chair 7H —page 81

#### **WB**0971

#### **Comfy Reading Couch**

Come sit and visit, read or relax! Features a 10.75-inch seat height, comfy 3-inch cushion and clever built-in book storage behind that invites children to settle in, grab a book and read. Place against a wall, as a space divider, or put two together back-to-back.

42.5"W x 19.5"D x 22"H. Weighs 51 lbs.

#### **WB8510**

#### **Comfy Reading Nook Set**

Set includes 5 units as shown below.

92.5"W x 50.75"D x 18"H. Weighs 125 lbs. **READY TO ASSEMBLE** 

# cushion color

#### **WB8010 Comfy Reading Nook**

Low to the floor and extra comfy for reading time or just hanging out. Plenty of book storage in the back.

Each unit is 24"W x 29"D x 18"H. Weighs 25 lbs. READY TO ASSEMBLE



#### **WB5533**

#### Child's Rocker

Child-sized version of our solid hardwood rocking chair. Seat height 12".

15.5"W x 22"D x 28"H. Weighs 13 lbs. **READY TO ASSEMBLE** 

#### **WB5536**


#### **Adult Rocker**

Solid hardwood adult rocking chair in timeless, classic style. Four bolts attach the base to the seat frame for easy assembly. Seat height 16".

21"W x 24"D x 43"H. Weighs 34 lbs. **READY TO ASSEMBLE** 



#### **Adjustable Computer Desk**



chairs sold separately, page 74



# Tables & Desks

NEW

WB0856 Nature View Writing Center

-page 2

# WB1816 Mobile Collaboration Table With Trays The oval design enables up to four preschoolers to sit or stand at the 24"H table and the unique

The oval design enables up to four preschoolers to sit or stand at the 24"H table and the unique X-shape base provides clever storage under the table surface. Four trays included. Mounted on locking casters.

36"W x 29.5"D x 22"H. Weighs 46 lbs.

READY TO ASSEMBLE





#### Two Student Adjustable Library Desk

The surrounding two sides and front panel provide a personal space for one child on either side to read, listen to media, draw, create or enjoy quiet time without obstructing adult supervision. Includes two storage compartments in the middle divider, adjustable desk surfaces in 2-inch increments from 18 - 22 inches high, an exterior wall-mounted book display shelf and an attractive curved panel design. Floor glides included. Connect two or more together [hardware included] to create a defined activity pod area!

31"W x 37.5"D x 29.75"H. Weighs 56 lbs. READY TO ASSEMBLE

#### Connect two together!







#### also sold separately

#### WB0581 Adjustable Economy Study Desk

A practical and economical desk for home or school use! The table surface adjusts in two-inch increments to 20", 22" or 24" height so the desk grows right along with the child. Floor glides included.

24.5"W x 19.75"D x 26.25"H. Weighs 30 lbs.
READY TO ASSEMBLE



# WB1870A Adjustable Economy Natural Chair 16"W x 17.75"D x 27.5"H. Weighs 11 lbs.



#### **WB**0180

#### **Table and Two Chair Set**

The top of our 28-inch diameter round table is constructed in birch plywood and the legs are solid maple to provide superior strength and durability. The chair is constructed in solid maple with a seat height of 11.5 inches. The set includes one table and two chairs.

Total weight - three items 33 lbs.

READY TO ASSEMBLE

#### also sold separately

#### WB0178 Bentwood Back Chair\*

ups 13.25"W x 11.5"D x 19.25"H. Weighs 7 lbs.



#### **WB0179 Round Children's Table**

28"W x 28"D x 21"H. Weighs 21 lbs.
READY TO ASSEMBLE



#### also sold separately

#### WB1857 Toddler Flower Table 15H

29.5"W x 29.5"D x 15"H. Weighs 24 lbs. READY TO ASSEMBLE



#### WB1856 Toddler Chair 7H

TABLES & DESKS

13"W x 12.5"D x 18.5"H. Weighs 10 lbs.

#### **Five Section Seated Coat Locker**

Our stylish and functional five-section locker has an extended base for seating, plus it keeps coats, footwear and lunch boxes organized in separate compartments. Each section has its own seat, and each coat compartment has two sturdy single hooks. Ships fully assembled.

54"W x 14"D x 48"H. Weighs 104 lbs.



#### Compact, spacious locker storage!

Each locker has eight sections that separate and organize coats, footwear, backpacks and lunch boxes for eight children. Each coat compartment includes two sturdy, safe zinc-plated double hooks, one mounted on each interior side wall. Children can sit while changing footwear and below the seat are two cubby storage compartments with clear plastic trays. Floor glides and wall brackets included.

sturdy, safe zinc-plated double hooks



# WB3904 Preschool Eight Section Coat Locker With Trays


## WB3404 Toddler Eight Section Coat Locker With Trays



# Cubbies & Lockers

NEW

WB0852 Nature View Five Section Coat Locker



"The child is both a hope and a promise for mankind."

-Maria Montessori

Check it out! — Includes wall brackets and ¼-inch back panel.


# **Single Section Coat Locker** This two section coat locker integrates seamlessly with our best-selling WB0196A Check it out! 10 Section Coat Locker or can be Includes wall bracket combined with other WB0186 lockers to create the coat locker solution that's exactly right for your room environment. Each upper and lower section includes a single sturdy rounded-over hook and separate cubby storage compartments. (ups) 12.5"W x 14.75"D x 48"H. Weighs 42 lbs. 84

**WB**0186

#### WB0112

#### **Five Section Coat Locker**

Our five-section coat locker has seating and storage for backpacks, boots, lunchboxes, coats, hats, scarves and more. Ships fully assembled.



#### **WB0196A**

#### **10 Section Coat Locker**

Need compact coat locker storage? Here's an inventive solution! This locker has 10 separate coat storage compartments, each with a single sturdy coat hook and separate compartments for footwear, backpacks, binders and anything else. Ships fully assembled.

60.5"W x 14.75"D x 48"H. Weighs 145 lbs.

#### **ACCESSORIES**

#### 101-320 Clear Letter Tray

Fits storage compartment in WB0186 and WB0196A. Purchase separately.

10.5"W x 13"D x 3"H. Weighs 2 lbs.



## WB1056 Double Row Wall-Mount Coat Rack

A great way to organize lots of coats and backpacks in a small space. Features 12 hooks for clothing, hats, and mittens, plus there's a handy shelf to accommodate lunch boxes and many other belongings.

48"W x 11.75"D x 22"H. Weighs 47 lbs.

#### WB1817 Rest Mat Storage Cabinet

Features eight vertical divided partitions above eight fixed cubby compartments to store rest mats, blankets, cushions, footwear and a snuggly plush animal or two in one cabinet. Accommodates eight 140-335 Blue Folding Rest Mats, sold separately.

60"W x 15.5"D x 50.5"H. Weighs 149 lbs.



#### 140-335 Blue Folding Rest Mat

Our four-fold rest mat features vinyl-covered foam padding with sealed seams that prevent the spread of germs and bacteria within the mats.

FLAT 48"W x 24"D x 1"H. Weighs 4 lbs.

#### WB9972R

#### **Eight Cubby Backpack Storage Cabinet**

Eight spacious cubby compartments proportioned to keep footwear, toys, lunch boxes or backpacks separate, organized and easily accessible by children. Constructed in birch plywood and ships ready-to-assemble.

48"W x 14"D x 31"H. Weighs 65 lbs. READY TO ASSEMBLE



#### **WB9982**

#### 12 Cubby Backpack Storage Cabinet

Twelve spacious cubby compartments stacked in three rows of four compartments across. Combine two cabinets for a complete wall of classroom storage. Birch plywood construction is fully assembled for a beautiful finished furniture look.

48"W x 14"D x 44.5"H. Weighs 102 lbs.



# WB0716 Four Section Locking

### Four Section Locking Backpack Storage

This solid, strong and secure locking storage cubby system provides a central location to store backpacks and other valuables. One cabinet is a single row of four cubbies. Fastening hardware included for stacking more than one row high.

47.5"W x 15.75"D x 24.75"H. Weighs 81 lbs.

86



#### Mobile Backpack and Tray Cabinet 6

This three-column mobile cabinet features generous proportions and intelligently integrated storage solutions to satisfy every classroom storage need. The left and right columns each feature a single fixed shelf that provides four extra large storage compartments and the center column includes drawer glides that accommodate four shallow and four medium Gratnell trays [all included].

40.5"W x 18"D x 44.5"H. Weighs 107 lbs.

#### **ACCESSORIES**

#### 101-289 Gratnell Shallow Tray

12.25"W x 17"D x 3"H. Weighs 2 lbs. [Included with WB1820]

#### 101-290 Gratnell Medium Tray

12.25"W x 17"D x 6"H. Weighs 2 lbs. [Included with WB1671 and WB1820]



# Storage Cabinets



Weighs 40 lbs.



**WB7002** Clear Tray Double Column **Storage Cabinet** 

27.25"W x 18"D x 25.5"H. Weighs 62 lbs.

## **WB7003**

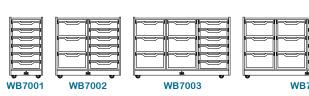
40.5"W x 18"D x 25.5"H.Weighs 87 lbs.

#### Clear Tray Triple Column **Storage Cabinet**

**WB7004** Clear Tray Quad Column Storage Cabinet

54"W x 18"D x 25.5"H. Weighs 98 lbs.

A collection of versatile mobile storage cabinets with trays for all your classroom materials and supplies.









WB0909T Nine Tray Mobile Storage Cabinet

40.5"W x 18"D x 27"H. Weighs 94 lbs.



WB0912T 12 Tray Mobile Storage Cabinet

40.5"W x 18"D x 34.5"H. Weighs 120 lbs.



WB0915T
15 Tray Mobile
Storage Cabinet

40.5"W x 18"D x 42"H. Weighs 150 lbs.



WB1410 12 Cubby Storage Cabinet

29"W x 14"D x 30"H. Weighs 68 lbs.

101-475 Clear Plastic Tray

13.5"W x 7.75"D x 5"H. [Included]



WB3251

**Cubby Storage Cabinet With 20 Trays** 

48"W x 14"D x 30"H. Weighs 100 lbs.

101-475 Clear Plastic Tray

13.5"W x 7.75"D x 5"H. [Included]



WB0553
Basic Single Storage Shelf Cabinet 24H

48"W x 11.75"D x 24"H. Weighs 51 lbs.



Basic Single Storage Shelf Cabinet 30H

48"W x 11.75"D x 30"H. Weighs 57 lbs.



See also Whitney Plus Cabinet, page 22

# **Fold** and Roll

#### WB3252

#### 20 Tray Fold and Roll

Storage Cabinet
One side provides ample
space for toys and the other side organizes books or other classroom materials in 20 clear trays [included]. Rolls easily into place on heavy duty casters.



Fully opened dimensions: 96"W x 14"D x 31"H. Weighs 167 lbs. PARTIAL ASSEMBLY REQUIRED





Fully opened dimensions: 96"W x 11.75"D x 24"H. Weighs 100 lbs.



Fully opened dimensions: 96"W x 11.75"D x 30"H. Weighs 106 lbs.



**Heavy duty casters** 



**Locks securely** 

"Each child is unique and the protagonist of his or her own growth." —Loris Malaguzzi

**STORAGE CABINETS** 

#### Mobile Shelf Cabinets 6



#### Choose your height!

All cabinets are mounted on casters, ship fully assembled and include wall attachments for safety [except **E** and **F**].



#### (c)

#### **54H Shelf Cabinet**

(A)

**WB1843** 

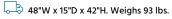
Features two fixed and three adjustable shelves.



#### WB1850

#### **42H Shelf Cabinet**

Features two fixed and two adjustable shelves.

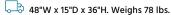




#### WB1853

#### **36H Shelf Cabinet**

Features one fixed and two adjustable shelves.





#### WB1851

#### **30H Shelf Cabinet**

Features one fixed and one adjustable shelf.

48"W x 15"D x 30"H. Weighs 63 lbs.



#### WB1852

#### 24H Shelf Cabinet

Features one fixed and one adjustable shelf.

48"W x 15"D x 24"H. Weighs 58 lbs.

#### **Clear Acrylic Back Cabinets**



Combine and connect these acrylic back cabinets without the use of unsightly plastic fasteners to define an area in the warmth of wood with crisp, pleasing lines. Discreet pre-drilled holes and hardware included. Corner cabinets do not have acrylic backs.





#### WB1797 **Acrylic Back Storage** Cabinet 36H

48"W x 11.75"D x 36"H. Weighs 67 lbs.

#### **WB1798 Corner Storage Cabinet 36H**

11.75"W x 11.75"D x 36"H. Weighs 25 lbs.





#### **WB1789 Acrylic Back Storage** Cabinet 30H

48"W x 11.75"D x 30"H. Weighs 56 lbs.

#### WB1790 **Corner Storage Cabinet 30H**

11.75"W x 11.75"D x 30"H. Weighs 20 lbs.





#### WB1791 **Acrylic Back Storage** Cabinet 24H

48"W x 11.75"D x 24"H. Weighs 51 lbs.

#### **WB1792**

#### **Corner Storage Cabinet 24H**

11.75"W x 11.75"D x 24"H. Weighs 18 lbs.



#### **Communication and Storage Center**

The ultimate classroom organizer! This versatile cabinet features 16 removable folder partitions atop 16 assorted color-coordinated storage trays [included] that make classroom organization a snap.

48"W x 14"D x 47.25"H. Weighs 96 lbs.







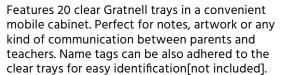
#### Hanging Bag Media Storage

The perfect solution to organize and protect books, audio cassettes, CDs or manipulatives in a hanging format on solid maple dowels for easy viewing and access. Bags not provided.

29.75"W x 16.75"D x 52.75"H. Weighs 55 lbs. READY TO ASSEMBLE

#### **WB7128**

#### Parent Teacher Communication (6) Center



27"W x 18"D x 42"H. Weighs 109 lbs.

#### **ACCESSORIES**

101-289 Replacement Tray

12.25"W x 17"D x 3"H. Weighs 2 lbs.

Casters

included





ups 10.5"W x 13"D x 5"H. Weighs 2 lbs. [for WB0702]

97



#### Nine Cubby Storage and Teaching Center (

One side features nine spacious storage compartments and the other side includes a large write and wipe white board to display lessons or for preschoolers to create larger than life illustrations. Includes casters for mobility and footings for added stability.

36.5"W x 17.5"D x 50.5"H. Weighs 86 lbs.



#### Look! Partitions on both sides!

#### WB1757 Mobile Communication Station

The ultimate classroom assignment organizer! This versatile two-sided storage cabinet features 24 removable slotted folder partitions on each side [48 total] that make organizing classroom assignments a snap [folders not included]. Heavy duty non-marking casters enable the cabinet to roll out of the way when not in use.

18.75"W x 24.5"D x 38"H. Weighs 95 lbs.







#### **WB3535**

#### **Lockable Wall Mounted** Cabinet

This hang on the wall cabinet features three fixed shelves, lockable doors and is approximately the size of a typical kitchen cabinet. Mounting hardware not included.

36"W x 14.75"D x 36"H. Weighs 90 lbs.





#### WB1414 **Lockable Supply Cabinet**

Need to put articles under lock and key? Here's a safe and sound storage solution in a convenient size with three fixed shelves proportioned to store supplies, electronics, personal items or anything that needs to be secure.

33"W x 18"D x 37"H. Weighs 79 lbs.



#### **Sliding Doors Storage Cabinet**

The doors slide easily to cover the spacious interior cabinet and provide a great place to hide clutter or store books, toys, blocks or whatever needs to be stored away.

40.5"W x 19.75"D x 32"H. Weighs 90 lbs.



**Medicine Or First Aid Wall Mount Cabinet** 

Contents are easily viewed in this lockable cabinet. Includes RX and First Aid decals.

17"W x 7.5"D x 23.5"H. Weighs 21 lbs.



#### WB0831 Teachers Hideaway Organization Station

Open sesame! This versatile, all-in-one storage center organizes and stores tons of art, sensory, STEM or Maker supplies and materials for classroom activities in a compact and secure cabinet that also provides an ingenious work surface for the teacher. Four Gratnell trays and eight clear plastic trays included.



The horizontal door opens to create a work surface.

74"W x 29.25"D x 72"H. Weighs 378 lbs.





#### Mail and Message Sign-In Center

The 24 mail slots organize papers for parents, children and teachers. Post daily announcements on the dry erase marker board [clips included].



24.5"W x 14.75"D x 46.5"H. Weighs 78 lbs. **READY TO ASSEMBLE** 





#### WB1712

#### Classroom Mobile Communication Station



Versatile mobile teaching center! Features a large work surface, three fixed shelves in back, four cubby compartments and trays with 12 adjustable slotted dividers on each side, and a high quality dry erase marker board in front at the proper viewing level for young children. Locking casters included.


35"W x 27.5"D x 40.75"H. Weighs 148 lbs.

"The first five years have so much to do with how the next 80 turn out."

Bill Gates, co-founder of
 The Bill and Melinda Gates Foundation



#### TEACHER FURNITURE



Ample storage in the upper and lower sections and a clever fold-down door in the middle section that provides a unique work surface and supports up to 100 lbs. Soft close hinges and satin chrome door pulls match all other pieces in the collection.

36.5"W x 18.75"D x 70"H. Weighs 164 lbs.

## Furniture for Early Learning educators that coordinates with your classroom.



## WB1809 Teachers Desk With Trays and Locking Door

Double pedestal desk includes generous work surface area with a grommet for cables, power cords or phone line. The left pedestal includes the trays show. The right pedestal includes a deep open compartment with one adjustable shelf behind a locking door mounted on soft-close hinges. Modesty panel and four locking casters included.

57.75"W x 26"D x 31"H. Weighs 123 lbs. READY TO ASSEMBLE

#### WB1810 Teachers Wardrobe With Trays and Locking Door


Three column format organizes graduated tray storage in the left column [trays included] and four roomy open compartments in the center column. Behind the locking door on the right is a full-length locker with double prong coat hooks on the left and right interior walls and ceiling. Wall brackets included.

40.5"W x 18.5"D x 59"H. Weighs 150 lbs.

# WB1811 Teachers Rolling Stool With Trays

Padded mobile seat with tray storage [included] puts teacher at the ideal height for reading or presenting to curious young minds. Mounted on four locking casters.

14.5"W x 18.5"D x 16.5"H. Weighs 26 lbs.



**DIVIDERS & ACCESSORIES** 



#### **Floor Standing Dividers**

Safe, effective clear acrylic partitions for use between cribs, desks, tables, literacy furniture and bench seating in Early Learning environments. Provides maximum visibility and the opening at the base promotes air circulation.

#### **WB**0533

Floor Standing Acrylic Partition 48W

48"W x 10"D x 49.5"H.
Weighs 38 lbs. PARTIAL ASSEMBLY

#### **WB0534**

Floor Standing Acrylic Partition 25W

25"W x 10"D x 49.5"H.
Weighs 22 lbs. PARTIAL ASSEMBLY



#### WB0538 Nature View Floor Standing Partition 48W

A wider partition with a beautiful full tree image.

48"W x 10"D x 49.5"H. Weighs 38 lbs. PARTIAL ASSEMBLY

## WB0537 Nature View Floor Standing Partition 25W ©S 25"W x 10"D x 49.5"H. Weighs 22 lbs.

PARTIAL ASSEMBLY



#### **Tabletop Dividers**

A clear acrylic panel fits into a slotted plywood base and extends left or right as needed. Removable for easy cleaning and storage. Ideal for use on our desks and round, square or rectangle tables.

#### WB0514

#### **Tabletop Acrylic Partition 18W**

18"W x 6"D x 23.25"H. Weighs 8 lbs.

#### WB0531

#### **Tabletop Acrylic Partition 23W**

23"W x 6"D x 23.25"H. Weighs 9 lbs. READY TO ASSEMBLE

#### WB0532

#### **Tabletop Acrylic Partition 46W**

46"W x 6"D x 23.25"H. Weighs 17 lbs.





#### A WB0081 Potty Step

An ingenious necessity for pottytrained little folks who need an extra lift. The step includes no-slip treads and is contoured to fit snugly and provide just the right height to enable little ones to use a regular toilet.

19.75"W x 14.75"D x 7.5"H.
Weighs 11 lbs. **READY TO ASSEMBLE** 

#### B WB0086

#### **Step Up-Low Stairs**

These steps are for older children who are more sure footed yet not tall enough to reach places. It has smooth rounded corners and non-skid treads for added safety.

19"W x 16"D x 14.75"H. Weighs 19 lbs.

#### (c) WB0088

#### **Step Up-Tall Stairs**

The tall sides and convenient hand-holds make it easy for the child to grab, providing for an extra safe and confident climb. Each step is trimmed with two strips of non-skid material and all the edges are rounded and smooth.

19"W x 16"D x 35.5"H. Weighs 27 lbs. **READY TO ASSEMBLE** 





ALL ACCESSORIES SHIP **GROUND** 

	Item #	Accessory Description	Dimensions/Weight
	030-900	Clear Plastic Deli Container  Replacement clear plastic container for WB2450 Nature Shelf.	4.25"W x 4.25"D x 3"H. Weighs 1 lbs.
	030-901	Clear Plastic Lid	4.25"W x 4.25"D x .25"H. Weighs 1 lbs.
	030-910	Clear Plastic Test Tube 1 1/2 Oz	1"W x 1"D x 5.5"H. Weighs 1 lbs.
En/	101-286	F1 Plastic Tray – Green	12.25"W x 17"D x 3"H. Weighs 2 lbs.
-	101-289	F1 Plastic Tray Translucent	12.25"W x 17"D x 3"H. Weighs 2 lbs.
1	101-290	F2 Plastic Tray Translucent	_
7	101-291	F2 Plastic Tray – Green	12.25"W x 17"D x 6"H. Weighs 2 lbs.
170	101-292	F3 Plastic Tray Translucent The largest tray from the award winning line of Gratnell.	12.25"W x 17"D x 12"H. Weighs 3 lbs.
	101-320	Clear Letter Tray	10.5"W x 13"D x 3"H. Weighs 2 lbs.
	101-331	Plastic Tray – Red	10.5"W x 13"D x 5"H.Weighs 3 lbs.
	101-334	Super Tote Tray - Red	7.75"W x 11.25"D x 5"H. Weighs 3 lbs.
	101-474	Plastic Tray - Clear	
	101-475	Plastic Tray - Clear Replacement clear plastic tray.	13.5"W x 7.75"D x 5"H. Weighs 2 lbs.
	110-455	Exam Paper Roll Case	
	112-720	Royal Blue Changing Pad	
9	112-745	White Contour Changer PadReplacement contoured pad for WB0634 Changing Table only.	
-	112-766	White Crib Mattress Crib mattress for series WB9500 cribs. One year warranty.	38.25"W x 24.25"D x 3"H. Weighs 3 lbs.
	112-880	White Changer Pad	
1	140-335	Blue Fold-Up Rest Mat	48"W x 24"D x 1"H. Weighs 4 lbs.
	WB0211	Blue Floor Mat	28.5″W x 27″D x 1″H. Weighs 5 lbs.
	WB0216	Blue Floor Mat Fitted blue vinyl floor mat for WB0215 Toddler Play House Cube.	21.25"W x 22.75"D x 1"H. Weighs 4 lbs.
	140-340	Green Floor Mat	37.75″W x 37.75″D x 1.5″H. Weighs 12 lbs.
	WB0221	Green Floor Mat	
	WB0222	Green Floor Mat	21.25"W x 22.75"D x 1"H. Weighs 4 lbs.



**art** pages 22, 56-58

acrylic pages 2, 6-7-20-25, 21, 28-29, 32-33, 36-37, 40-41, 58, 61, 72, 106-107

backpack pages 24, 86-88

block pages 42-46

**book** pages 8, 14, 65-72, 75

cabinet pages 6, 13, 30, 38, 45, 56, 65,

68-69, 87-100

caddy page 35

carousel page 71

**cart** pages 45-46, 58, 69 **chair** pages 3, 23, 73-75, 80-81

changing cabinet pages 27, 30-31

**coat** pages 5, 20, 24, 40, 82-86, 105

couch page 13, 75

**communication** pages 96, 98, 102-103

**container** pages 62, 64, 89-93, 96-97, 109

crib pages 28-29

**cubby** pages 24-26, 47, 82-88, 98, 103

**cube** pages 10, 36-37

#### D-E-F

**desk** pages 2, 62, 76-80, 105

diaper pages 27, 31

discovery pages 38, 40, 42

**divider** pages 7-8, 16, 75, 106-107

**draw** pages 47, 56, 58, 67, 78

dress up pages 40-41

dryer pages 54-55

easel pages 56, 58, 67

evacuation page 28

first aid page 99

#### G-H-I

garden page 64 greenhouse page 11 haven page 14

#### J-K-L

jungle page 47

kitchen pages 50-55 **LED** pages 10, 21, 59-61

**library** page 4, 8, 65-69, 78

**light table** pages 10, 21, 59-61

locker pages 5, 82-85, 105

**locking** pages 22, 28-30, 45, 62, 67, 76-77, 87, 99, 102-103, 105

#### M-N-O

magnetic page 68

mail page 102

market page 48

**mat** pages 21, 36-37, 58, 86, 109 mattress pages 28-29

medicine page 99

message page 62, 102

**microwave** pages 51-52, 54-55

mobile pages 4, 30, 41, 53, 56-58, 62-69,

70, 77, 88-90, 92, 94, 96-98

mirror pages 28, 32-34, 36, 40-41

**nature** pages pages 2-18, 64, 106

nature view pages 2-18, 106 oven pages pages 54-55

#### P-Q-R

**pad** page 15, 27, 30-31, 86, 105, 109

**partition** pages 70, 86, 96, 98, 106-107

**pod** pages 6, 8, 72, 78

paint page 56-58

plant page 64

potty page 108 puppet pages 47, 49

**quiet space** pages 10, 21, 47, 72

ramp pages 32, 39, 44

**reading** pages 3, 11-12, 15, 47, 65-72,

refrigerator pages 50-51, 54-55

retreat pages 15

rocking/rocker page 8, 75

roll/rolling pages pages 4, 30, 41, 53, 56-58, 62-69, 70, 77, 88-90, 92, 94, 96-98

room divider page pages 7-8, 16, 75, 106-107

rug block page 39

#### S-T-U

**sand** pages 22, 60, 63

sensory pages 53, 59-65

seat/seating pages 3, 8, 13, 23,

62, 73-75, 80-81

**shelf** pages 6, 8, 26, 40-41, 65-72,

94-95, 104-105 sink pages 50-55

slide page 39

**sofa** pages 13, 75

**stairs** pages 31, 39, 108

**STEM** pages 11, 59-64, 100

stool pages 8, 105

stove pages 50-55

**table** pages 6-7, 9-10, 23, 77-82, 107

teacher pages 96, 98-105

tent page 38

**toys** pages 40, 46, 62, 87, 89-99

**tray** pages 30, 88-93, 103, 105, 109

**tree** pages 8, 47, 49, 106

**tube** pages 64, 109

#### V-W-X

wall hanging pages 31-32, 34, 66, 99

wardrobe pages 40, 105

washer pages 54-55

water pages 4, 22, 64

wheel page 61ww

woodscapes page 39

write and wipe pages 21, 48-49, 56, 62, 67-68, 98, 102-103

Y-Z

zone page 72

# **VISIT REGULARLY**-

it's the best way to keep informed about our newest products!!



#### **Watch and Learn! Expanded Library of Assembly Videos**





Check it out!

Intuitive navigation, robust search capability, room planner functionality, and a crisp design sum up the experience waiting for you.

WhitneyBros.com

# PRODUCTS 2023

#### **Nature View Collection**

WB0852

Nature View Five Section Coat Locker, page 5





WB0936 Nature View
Mobile Book Browser, page 4



WB2510/12/14 Nature View Chairs, page 3



#### **STEM**

WB0788 Superbright LED Creative Cube and Mat, page 59



#### **Caddies**

**WB**0867

Small Cube Caddy, page 35

**WB0868** 

Medium Cube Caddy, page 35

**WB**0869

Large Cube Caddy, page 35



Art

WB0878

**Mobile Art Drying Rack,** page 57



#### **Chairs & Seating**

WB8510 Comfy Reading Nook Set, page 75
WB0971 Comfy Reading Couch, page 75
WB8010 Comfy Reading Nook, page 75





# Bring the outdoors inside!

WB0856

Nature View Writing Center -page 2

Nature View Season Chairs
--page 3





93 Railroad Street • Keene, NH 03431

800-225-5381 • Fax 603-357-1559

whitneybros.com



